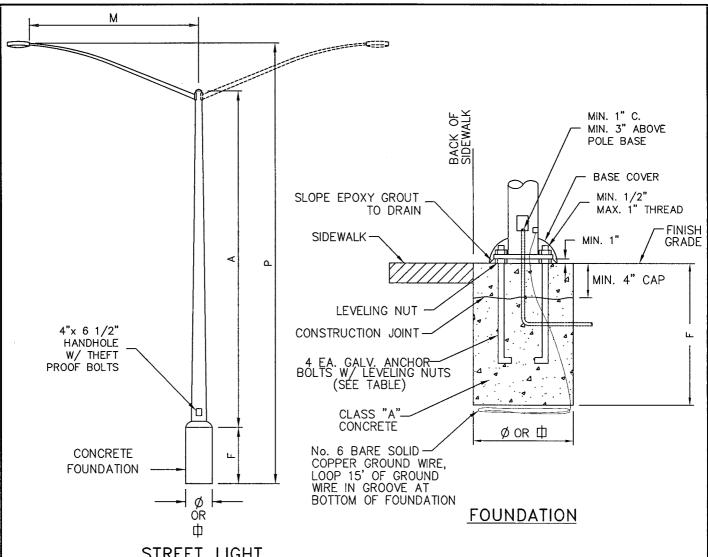
	Standard Drawings						
	Section 5 – Street Lighting						
Drawing	Orawing Sheets Description						
5-1	1	Standard Street Light and Legend					
5-2	1	Post Top Street Light					
5-3	1	Typical Street Light Locations, Arterial Streets					
5-4	1	Typical Street Light Locations, Collector and Residential Streets					
5-5	1	Base Location for Street Light					
5-6	1	Single Light Direct Service					
5-7	1	Service Point Pull Box					
5-8	1	Electric Service Pedestal					



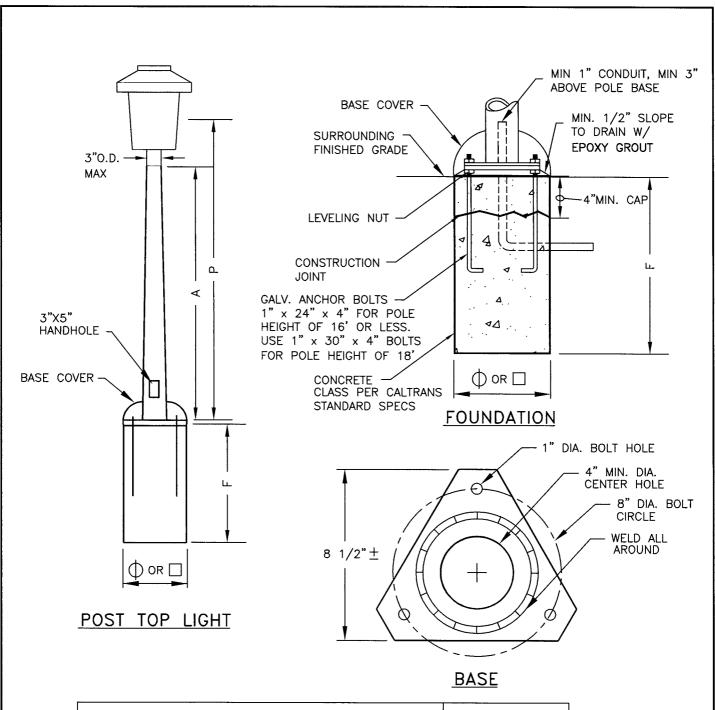
STREET LIGHT

POLE DATA			ARM	FOUNDATION			ANCHOR BOLTS	
A	Р		М	F	ø	lφ		BOLT
HEIGHT	MTG. HGT.	ACCEPTABLE PRODUCTS	LENGTH	DEPTH	DIA	SQ	SIZE	CIRCLE
22'-6"	25'-0"	VALAMONT DS 50 5.9A220-6S	6'	3'-4"	24"	20"	1" x 36" x 4"	9"
		OR APPROVED EQUIVALENT						
27'-6"	30'-0"	VALAMONT DS 50 6.6A270-6S	6'	5'-0"	30"	27"	1" x 36" x 4"	9 1/2"
		OR APPROVED EQUIVALENT						

1. PULL BOX SHALL BE INSTALLED ADJACENT TO POLE WITHIN 36".

NOTES:

-	<u>LEGEND</u>		PULL BOX SHALL NOT BE LOCATED IN SIDEWALK WITHOUT APPROVAL OF THE COUNTY ENGINEER.	PRIOR
PROPOSED	EXISTING			
<u> </u>		STANDARD STREET LIC	2. WHEN A SECONDARY PULL BOX IS LOCATED WITHIN 8' OF PULL BOX AT BASE OF STREETLIGHT IS NOT REQUIRED.	F POLE,
X	\boxtimes	POST TOP	3. COMPLY WITH ALL UTILTITY REQUIREMENTS.	
		PULLBOX	4. STREET LIGHT NUMBERING SHALL BE AS REQUIRED BY F	PACIFIC
	AND THE PROPERTY OF THE PROPER	CONDUIT	GAS AND ELECTRIC (UTILITY).	
	\boxtimes	SERVICE CAN	5. PROVIDE SHIELDS ON HOUSE SIDE.	
0	\bigcirc	U.G. UTILITY SERVICE PEDESTAL	COUNTY OF YOLO PLANNING AND PUBLIC WORKS DEPARTMENT	DATE: 08/05/08
	Δ	TRANSFORMER	STANDARD STREET	SHEET #
	-0-	WOOD POLE	LIGHT AND LEGEND	1 of 1
	<u> </u>		COUNTY ENGINEER No. C42401 APPROVAL DATE	DRAWING #: 5-1
ł				NOT TO SCALE



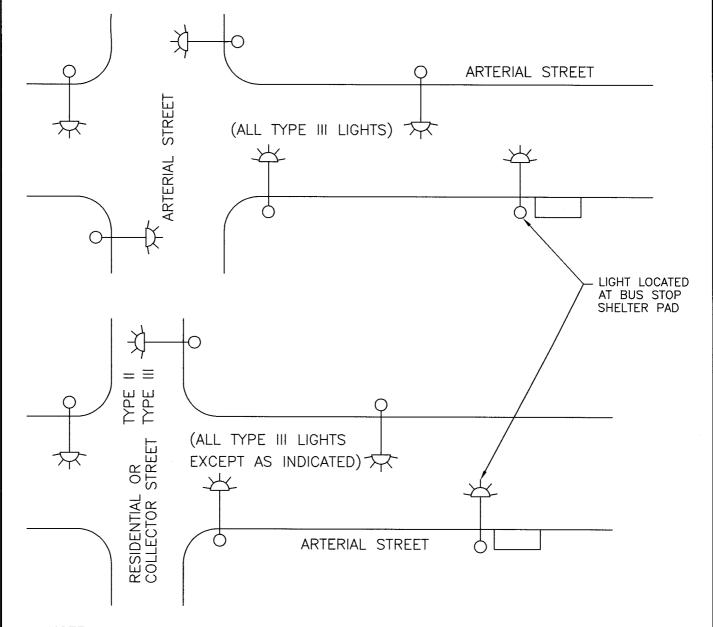
POLE DATA				FOUNDATION		
A HEIGHT	P MTG. HGT.	ACCEPTABLE PRODUCTS	F DEPTH	Φ DIA.	□ SQ.	
12', 14', 16'	VARIES	UNION METAL DESIGN SERIES 201 AMERON SERIES PGF	30"	27"	24"	
18'	VARIES	VALMONT SERIES DS 200 OR APPROVED EQUIVALENT	36"	27"	24"	

NOTES:

1. REFER TO UTILITY REQUIREMENTS FOR CONDUITS, WIRING AND GROUNDING.

COUNTY OF YOLO PLANNING AND PUBLIC WORKS DEPARTMENT	DATE: 08/05/08
POST TOP STREET LIGHT	SHEET # 1 OF 1
COUNTY ENGINEER No. C42401 28 AUG. 08 APPROVAL DATE	DRAWING #: 5-2 NOT TO SCALE

STREET LIGHT PLACEMENT ARTERIAL STREETS

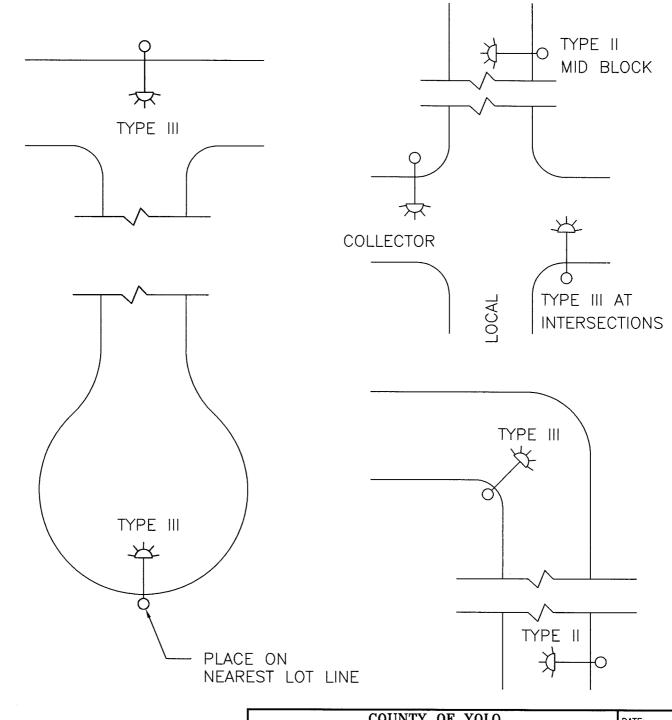


NOTE:

1. SEE SECTION 5-6 OF THE SPECIFICATIONS FOR STREET LIGHT SPACING.

COUNTY OF YOLO PLANNING AND PUBLIC WORKS DEPARTMENT	DATE: 08/05/08
TYPICAL STREET LIGHT LOCATIONS ARTERIAL STREETS	SHEET #
Paris Rellas 28 AUG. 08	DRAWING #:
COUNTY ENGINEER No. C42401 APPROVAL DATE	5-3 NOT TO SCALE

STREET LIGHT PLACEMENT ON COLLECTOR AND RESIDENTIAL STREETS



PLANNING AND PUBLIC WORKS DEPARTMENT	DATE: 08/05/08
TYPICAL STREET LIGHT LOCATIONS	SHEET #
COLLECTOR AND RESIDENTIAL STREETS	1 of 1
Parios Kapkas 28 AUG. 08	DRAWING #:
COUNTY ENGINEER No. C42401 APPROVAL DATE	NOT TO SCALE

