

Yolo County Homeless Count 2024



Homeless Count Overview

January 24, 2024

The Yolo County Homeless and Poverty Action Coalition conducted its 2024 Homeless Count on January 24, 2024. The Homeless Count (also known as the Point-in-Time (PIT) Count) is a survey of individuals and families identified as experiencing sheltered or unsheltered homelessness within the boundaries of Yolo County on a single night in January. The 2024 count identified 942 people experiencing homelessness on January 24, 2024.

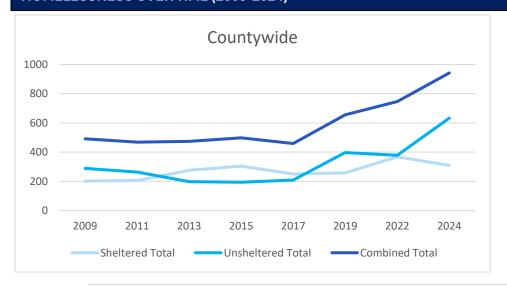
When considering the numbers in this report it is important to recognize that they reflect only those persons identified as homeless within the county on a single day. Many individuals and families move in and out of homelessness during a year, meaning that the actual number of people experiencing homelessness in 2024 will be much higher than those included in this report.


HOMELESSNESS ON A SINGLE NIGHT (JANUARY 24,2024) Distribution by Jurisdiction 942 1000 800 633 600 416 251 165 309 400 289 105 123 162 200 39 0 Davis Winters and Rural Total Countywide West Sacramento Woodland Unsheltered Sheltered Combined Total

Nu experiencing residents		individ essness)
Jurisdiction	2017	2019	2022	2024
Davis	21.4	27.2	27.9	24.9
West Sacramento	32.8	35.6	53.8	53.2
Woodland	22.8	39.5	44.4	68.6
Winters and Rural	2.3	9.06	3.2	18.0
Total Countywide	21.4	29.4	33.7	42.5
Based on pop	ulation es	timates f	rom the Ca	lifornia

Department of Finance.

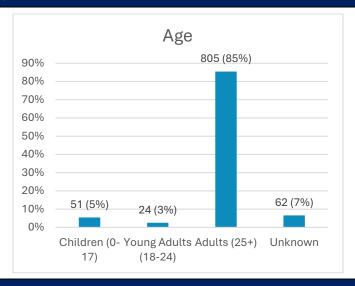
HOMELESSNESS OVER TIME (2009-2024)





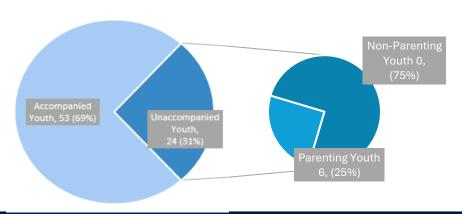
Demographics

AGE

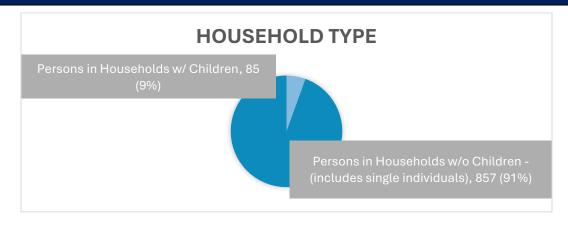


Sheltered	Sheltered vs. Unsheltered					
Age Group	Sheltered	Unsheltered				
Children (0-17)	44	7				
Young Adults (18-24)	14	10				
Adults (25+)	249	556				
Unknown	2	60				

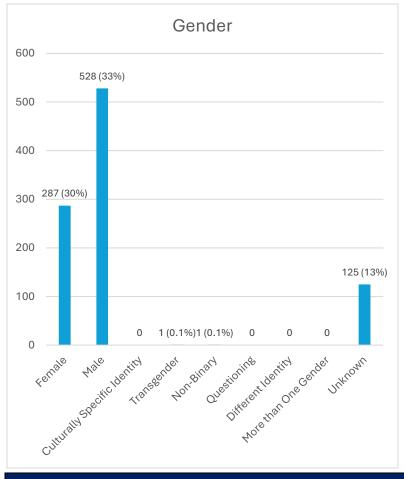
ACCOMPANIED AND UNACCOMPANIED YOUTH

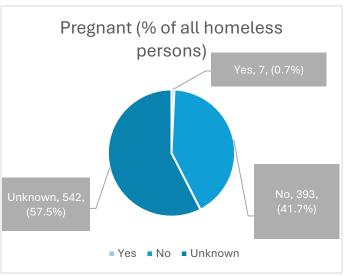


HOUSEHOLD STATUS



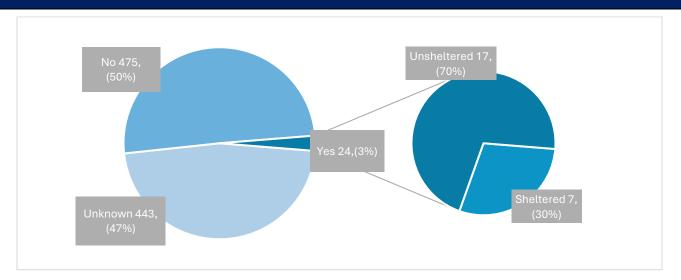
GENDER IDENTITY PREGNANCY STATUS





Pregnancy Status Over Time						
	2019	2022	2024			
Sheltered	5	2	2			
Unsheltered	1	0	5			
Total	6	0	7			

VETERAN STATUS



Hispanic/Latino

Non-Hispanic/Non-Latino

Unknown Ethnicity

37

196

33

12%

63%

11%

		Yolo County				
	Sheltered	Sheltered	Unsheltered	Unsheltered	Combined	Combined
African American	48	16%	43	7%	91	10%
Asian	6	2%	5	1%	11	1%
American Indian/Alaska Native, or Indigenous	8	3%	9	1%	17	2%
American Indian, Alaska Native, or Indigenous & Hispanic/Latina/e/o	2	1%	1	0%	3	0%
Native Hawaiian or Pacific Islander	1	0%	5	1%	6	1%
Native Hawaiian or Pacific Islander & Hispanic/Latina/e/o	1	0%	1	0%	2	0%
Multiple Races	6	2%	11	2%	17	2%
White	124	40%	211	33%	335	36%
White & Hispanic/Latina/e/o	43	14%	9	1%	52	6%
Hispanic/Latino	37	12%	95	15%	132	14%
Unknown Race	33	11%	243	38%	276	29%
	Sheltered		Unsheltered		Combined	Combined
White & Hispanic/Latina/e/o	43	14%	9	1%	52	6%

95

286

243

15%

45%

38%

132

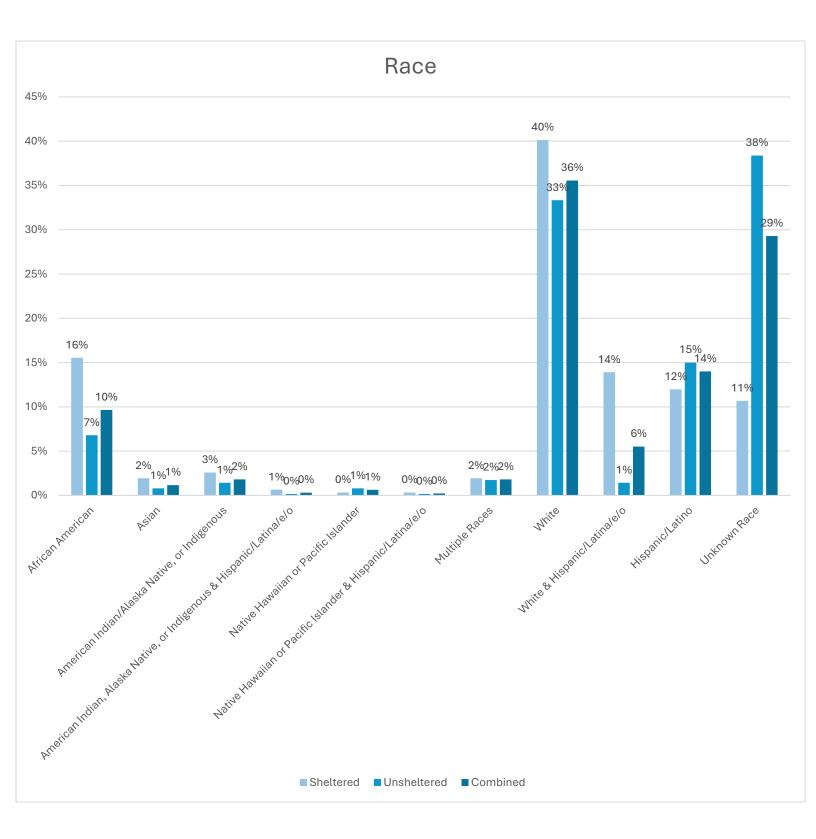
482

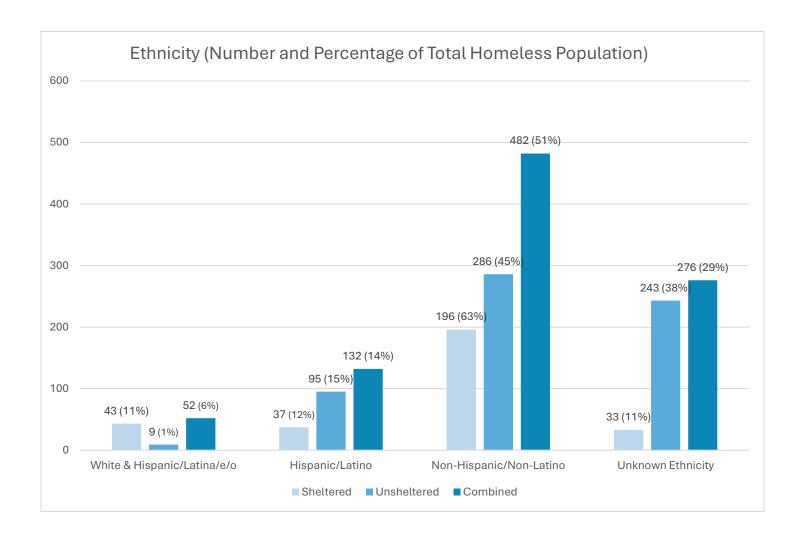
276

14%

51%

29%



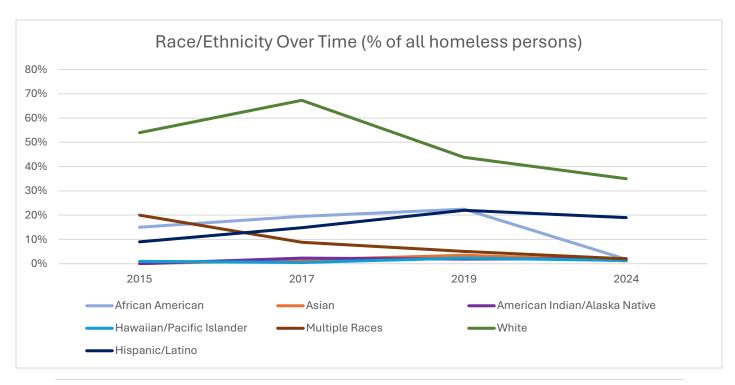


Yolo County vs. Yolo Homeless

Book (Biberto)	Court of the	Homeless	Difference
Race/Ethnicity	Countywide	Count	Difference
American Indian/Alaska Native, or Indigenous	0.7%	1.80%	1.1%
American Indian, Alaska Native, or Indigenous & Hispanic/Latina/e/o	N/A	0.32%	N/A
Asian or Asian American	16.3%	1.17%	-15.1%
Black, African American, or African	2.9%	9.66%	6.8%
Hispanic/Latina/e/o	32.3%	14.01%	-18.3%
Native Hawaiian or Pacific Islander	0.2%	1.06%	0.86%
Native Hawaiian or Pacific Islander & Hispanic/Latina/e/o	N/A	0.21%	N/A
White	47.7%	35.56%	-12.1%
White & Hispanic/Latina/e/o	N/A	5.52%	N/A
Multiple Races	17.7%	1.80%	-15.9%
Unknown	14.5%	29.30%	14.8%

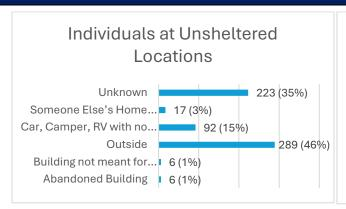
Based on population estimates from the US Census Bureau (https://data.census.gov/cedsci/table?q=demographic%20in%20yolo%20county&tid=ACSDP5Y2020.DP05-) w/ 2022 census, Data is not accurate due to US census not aligning with HUD's definition of race/ethnicity Not all data was available due to HUD's definitions changing.

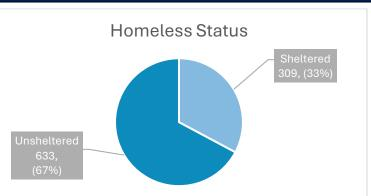
Homeless Status by F	Race/Ethnicity		
Race/Ethnicity	% of Sheltered	% of Unsheltered	% of Total Count
American Indian/Alaska Native, or Indigenous	2.6%	1.4%	1.8%
American Indian, Alaska Native, or Indigenous & Hispanic/Latina/e/o	0.6%	0.2%	0.3%
Asian or Asian American	1.9%	0.8%	1.2%
Black, African American, or African	15.5%	6.8%	9.7%
Hispanic/Latina/e/o	12.0%	15.0%	14.0%
Native Hawaiian or Pacific Islander	0.3%	0.8%	0.6%
Native Hawaiian or Pacific Islander & Hispanic/Latina/e/o	0.3%	0.2%	0.2%
White	40.1%	33.3%	35.6%
White & Hispanic/Latina/e/o	13.9%	1.4%	5.5%
Multiple Races	1.9%	1.7%	1.8%
Unknown	10.7%	38.4%	29.3%

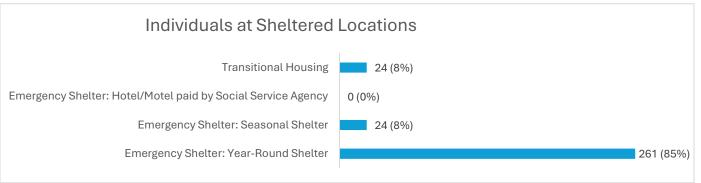


Homeless Status

LOCATION

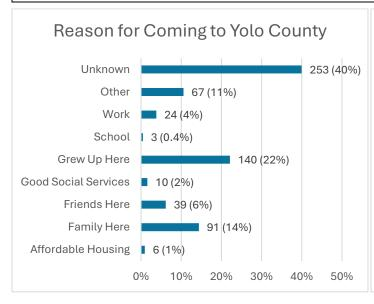


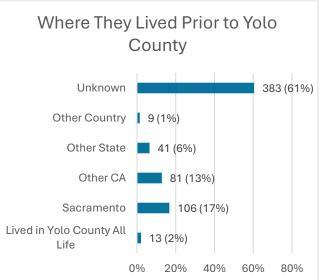


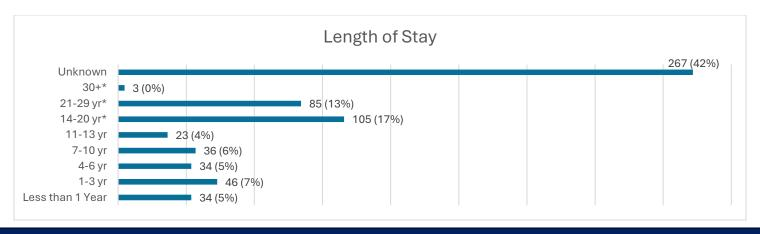


HISTORY OF HOMELESSNESS IN YOLO COUNTY - UNSHELTERED ONLY

Questions related to History of Homelessness in Yolo County were only asked of individuals experiencing unsheltered homelessness

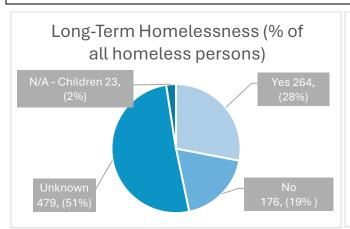


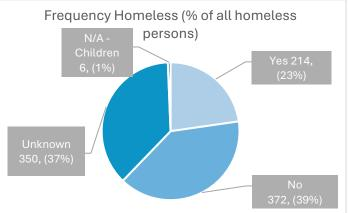




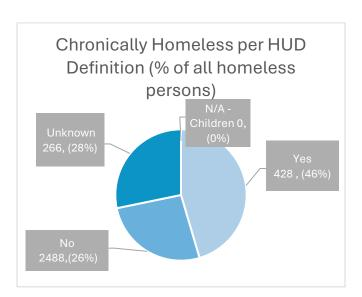
CHRONIC HOMELESSNESS

Questions related to Chronic Homelessness were only asked of adults experiencing both sheltered and unsheltered homelessness.





Long-Term Homeless is defined as continuously homeless for 12 months or longer.



Frequently Homeless is defined as homeless on at least 4 separate occasions within the last 3 years.

The Department of Housing and Urban Development (HUD) considers an individual to be "Chronically Homeless" when:

 the individual has been homeless for at least 12 consecutive months, or homeless on at least 4 separate occasions, totaling 12 months or more, within the last 3 years;

AND

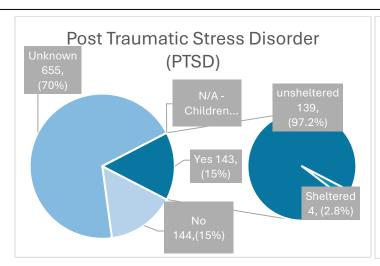
 can be diagnosed with PTSD, a serious mental illness, substance use disorder, a developmental disability, or a cognitive or physical illness or disability

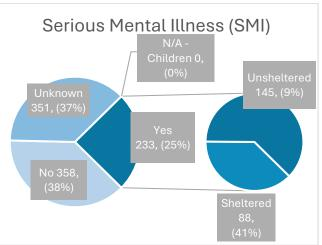
Health Status

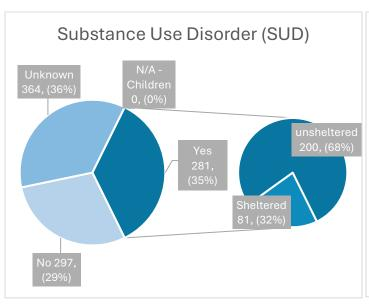
PREVALANCE OF HEALTH ISSUES

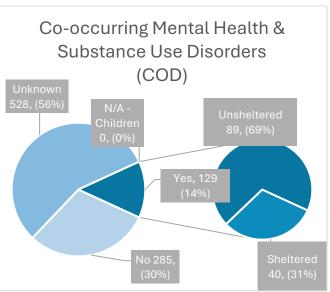
Questions related to Health Status were only asked of adults experiencing both sheltered and unsheltered homelessness

It is important to note that since the data is self-reported, percentages likely underestimate true prevalence for all health status categories and number of health issues.

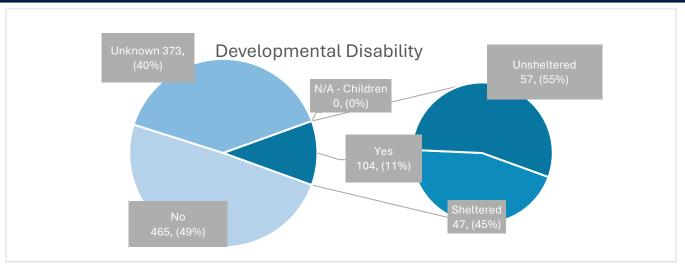


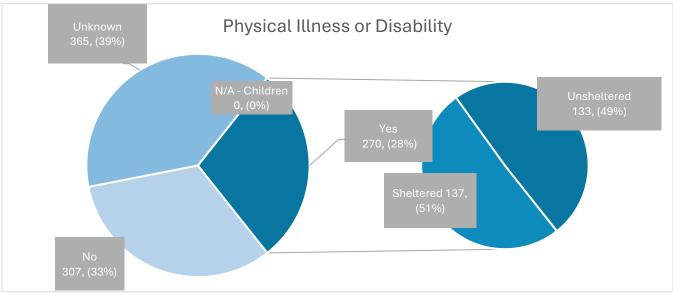




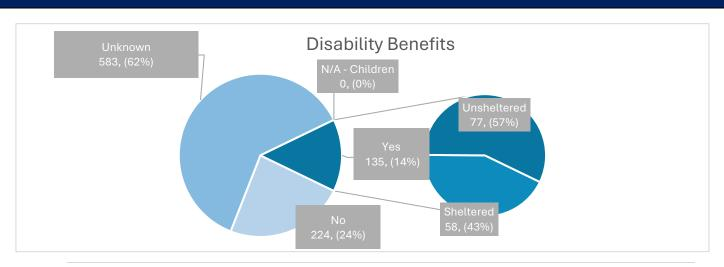


PREVALANCE OF HEALTH ISSUES CONTINUED





DISABILITY BENEFITS



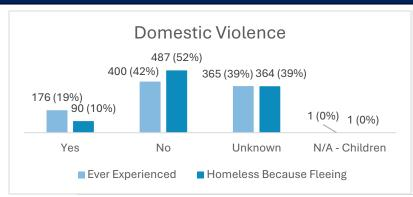
Personal Information

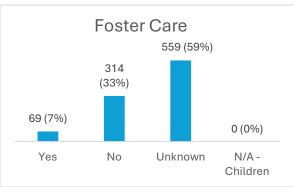
POTENTIAL BARRIES TO HOUSING

Questions related to Personal Information were only asked of adults experiencing both sheltered and unsheltered



BACKGROUND





Appendices

Appendix A

Background and After- Action Report

The Yolo County Homeless and Poverty Action Coalition conducted its 2024 Homeless Count on January 24, 2024. The Homeless Count, also known as the Point-in-Time Count, is a survey of individuals and families identified as experiencing sheltered or unsheltered homelessness within the boundaries of Yolo County typically conducted on a single night in January. In 2024, the submission of the PIT count was originally due on April 30, 2024, but the federal government changed its data system from Homelessness Data Exchange (HDX) version 1.0 to version 2.0 which prolonged the due date until May 10, 2024.

Reasons for Conducting the Count

The U.S Department of Housing and Urban Development (HUD) requires all communities that receive grant funding from HUD for addressing homelessness to conduct an annual count of people experiencing sheltered homelessness and a bi- annual count of people experiencing unsheltered homelessness. In 2024, a sheltered and unsheltered count was conducted. The PIT Count helps inform federal, state, and local decision-making and resource allocation to effectively address homelessness.

In addition to allowing the community to secure grant funding from HUD, the count data can be used when applying for funding from other sources, provides detailed information on the demographics and needs of people experiencing homelessness in Yolo, and allows homeless service providers in Yolo to target their services to meet the specific needs of those they serve.

Scheduling the Count

HUD requires that all communities conduct the count on a single night during the last ten days of January, to allow for consistency in comparing count data across communities. Each community may select the date of the count, within the ten- day timeframe.

Definition of Homelessness

HUD has developed a definition of homelessness that guides our count activities, as follows:

A person is considered homeless only when he or she is:

- living in places not meant for human habitation, or
- living in an emergency shelter, or
- living in transitional housing for the homeless but originally came from the streets or an emergency shelter, or
- staying in a motel paid for by a public or private agency because the person or family is homeless.

Anyone who does not meet this definition cannot be included in the count data that is reported to HUD.

Limitations of the Count

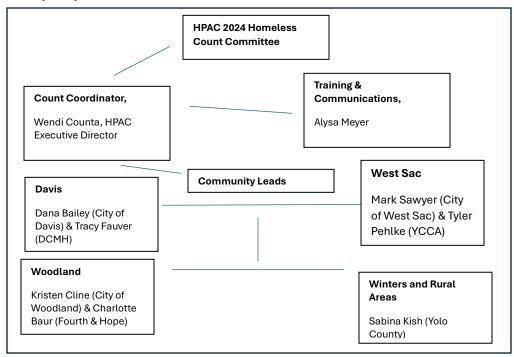
When considering the numbers in the count it is important to recognize that they reflect only those persons identified as homeless within the county on a single day. Many people move in and out of homelessness during a year, meaning the actual number of people experiencing homelessness in 2024 may be much higher than those included in this report.

Additionally, the count does not include people who are doubled up in conventional housing; people who are couch surfing; adults living in a mental health facility, chemical dependency facility, criminal justice facility, or permanent supportive housing; or youth living in residential treatment facilities, emergency foster care, or detention facilities. People living in these circumstances do not meet the HUD definition of homelessness, and therefore, cannot be included in the count.

After-Action Report

Homeless Count Planning Structure

In early May 2024, the HPAC Data Subcommittee met to review the collected data before preparing the official



report to HUD. The group included representatives from all four major Cities, several County programs, and numerous local homeless service providers. The flow chart below features this year's count organizational structure.

The count was led by the HPAC executive director, Wendi Counta. It should be noted that the executive director position was only filled from September 2022 through March 2023. This vacancy led to additional requirements on other HPAC

leadership and HHSA staff. Leads in each community were responsible for local volunteer recruitment and training, coordinating activities on the day of the count, and distributing any incentives available to count participants. Each Lead developed a plan for implementation of the count in their community and shared it with the larger Planning Group at their final meeting before the count.

In the City of Davis, the PIT Count outreach began at 6:30am on January 24, 2024. The City activated three teams which were deployed by Council district (5) and coordinated with UC Davis to deploy a campus-specific team. Paul's Place, the Daytime Respite Center and the non-congregate Emergency Winter Shelter served as static locations for surveying as well.

In the City of West Sacramento, the count started at 6AM and worked until around 8pm that evening. In the meantime, the larger group met at 8:30 AM and broke into smaller groups. Four groups were created where 1 group went to the north area of the city, including a large RV encampment set up at IKEA, 1 group went to the Broderick Boat Ramp and surrounding areas, 1 group handled walk ins at the Rodeway Inn which sees a great deal of traffic throughout the day, and 1 group check the South area of the city.

For the City of Woodland, there were 14 people: 6 sworn officers, 2 HHSA staff, 3, 4th and Hope staff, and 3 City Staff. Teams of 2 were given 5.00 gift cards for those that participated in the survey. The city was divided into balanced area maps and highlights of well-known camps were clearly marked. 5 teams entered the field from the central location and worked towards the edges of town, approximately 7 am to 3 p.m. The following day more unduplicated surveys were done. The Sheriff's Department showed up with 5 deputies, they were partnered with 1 HHSA and 1, 4th and hope staff. They covered 1 large well-known encampment and areas outside city limits. Sheriffs reported they noted Rural area on survey.

Successes

- Appointing Community Leads allowed the local experts to develop a count plan that made sense for the unique needs of each area.
- West Sacramento had many volunteers and were able to make contact with a large number of people. Also, had a 10-dollar McDonald's card as an incentive which was very helpful.
- For the City of Davis Early coordination and communication between the city, Davis Community Meals and Housing, CommuniCare+Ole, Downtown Streets Team and UC Davis Campus Police made deployment day seamless.
- Access to GIS mapping of known encampment locations and assistance from Davis residents with lived experience was instrumental. Paul's Place hosted a PIT Count Taco Party which also drew more attention and participation.
- Woodland had a great deal of experience tracking, finding, and communicating with the population.
 Also had incentives supplied by the city

Challenges

- The planning process and messaging started later than expected.
- Gift cards would likely have been a better incentive for survey participation than the backpacks. Having a real-time, centralized list of who had been counted/surveyed (initials, birthdates, and location) would have been incredibly helpful.
- Due to new staff and the lack of institutional knowledge there was a gap in support and timely planning. City(s) would like to see more planning, financial and staff support from the County in incorporated counts.
- Higher visual count in Davis due to folks declining to do the survey.

Recommended Improvements

- More training and better time management because the count felt rushed and disjointed.
- Need to start earlier and pick a date to get involved faster.
- Working with the GIS coordinator to see if there is a way to flag duplicate entries when entering the survey in the app for anyone using it (i.e. setting up an alert if the same initials, birthdate, and location are entered and then the surveyor has to override the alert if they believe it's inaccurate).

• Discuss how to finance GIS licenses for community leads to allow access to real-time GIS mapping.

Count Date and Methodology

In 2024, HUD added a new race category – Middle Eastern or North African and combined the race and ethnicity options into a single element.

Ethnicity Element 1) Non-Hispanic/Non-Latin(a)(o)(x) 2) Hispanic/Latin(a)(o)(x) Race Element (Individuals can select multiple) White Black, African American, or African Asian or Asian American	Race & Ethnicity Element (Individuals can select multiple) American Indian, Alaska Native, or Indigenous Asian or Asian American Black, African American, or African Hispanic/Latina/e/o Middle Eastern or North African Native Hawaiian or Pacific Islander
☐ American Indian, Alaska Native, or Indigenous ☐ Native Hawaiian or Pacific Islander	□ Native Hawaiian or Pacific Islander□ White

HUD updated the gender reporting options.

2022 HMIS Data Standards Gender Categories:]	2024 HMIS Data Standards Gender Categories:
(Individuals can select multiple)		(Individuals can select multiple)
 □ Female □ Male □ A gender that is not singularly 'Female' or 'Male' □ Transgender □ Questioning 		 □ Woman (Girl, if child) □ Man (Boy, if child) □ Culturally Specific Identity (e.g., Two-Spirit) □ Transgender □ Non-Binary □ Questioning □ Different Identity

PIT count reporting should now be broken down into two parts: (1) single gender reporting and (2) multiple gender reporting.

	Gender	Sheltered ES	Sheltered TH	Sheltered SH	Unsheltered	Total
	Woman (Girl if child)					
	Man (Boy if child)					
	Culturally Specific Identity					
Single Gender	Transgender					
Reporting	Non-Binary					
	Questioning					
	Different Identity					
	More Than One Gender					
	Of those that selected More The	an One Gender, i	how many peopl	e reported gende	er identities that.	•
	Includes Woman (Girl if					
	child)					
Multiple	Includes Man (Boy if child)					
Gender —	Includes Culturally					
Reporting	Specific Identity					
	Includes Transgender					
	Includes Non-Binary	•				
L	Includes Questioning					

While HPAC conducted most count activities on the morning of January 24, 2024, additional count activities occurred over the course of the seven days following the night of Wednesday, January 24th. This approach, known as a post-night count, allows enumerators several days to ensure a complete canvassing of the community. Most individuals counted in this way were those who had been sheltered in Emergency Shelter or Transitional Housing on the night of January 24, 2024. The one potential drawback to the "post-night count" approach is that it increases the chances of double counting. To avoid double counting, enumerators collected the initials as well a birth month and year of each participant. While not personally identifying, the information helps to flag any potential duplicates post-count.

In terms of methodology, HPAC used a mixed-methods approach consisting of the following:

- Complete Census Count
 In this approach, teams of enumerators canvassed Yolo County's entire geography and searched for persons experiencing unsheltered homelessness.
- Known Location Count
 This approach identified locations where there were known encampments and sent enumerators there.
- Service-Based Count
 This approach placed enumerators at social service centers and other locations were persons experiencing homelessness may access assistance.

Successes

- Usage of the "post-night count" methodology, proved effective in identifying additional persons experiencing homelessness on the count date
- All surveys that were completed, were completed online and identified the exact Geocode location of the homeless individuals for a more accurate count

Challenges

- Obtaining accurate demographic information: for sheltered individuals for example: identifying if they have an animal, if they have PTSD, if they have a criminal conviction, or if they have ever been evicted. This information was not obtained on all sheltered individuals and was not in HMIS.
- New staff coordinating the PIT Count and having a lack of institutional knowledge of the process.

Recommended Improvements

Continue with usage of "post-night count" methodology.

- Discuss the benefits and drawbacks of staggering the major activities within communities by designating set days.
- Obtain more surveys from individuals in sheltered locations.
- Take lessons learned from the 2024 Sheltered/Unsheltered Count and improve PIT coordination and consistency in processes to ensure more accurate data.

Survey, Forms, and Data

In 2024, HPAC utilized three different survey forms:

- 1. For those experiencing homelessness.
- 2. For those experiencing unsheltered homelessness
- 3. For those that were visually counted, but not surveyed

All surveys were completed utilizing Survey 123. Yolo County's geographic information system (GIS) manager worked with HPAC to create the electronic survey and offer training on how to complete the surveys.

Unlike previous years, the survey was not required for individuals enrolled in a sheltered program that entered data in HMIS. Sheltered data from the survey was combined with the sheltered data from HMIS to complete the required HUD PIT report. The intent was to decrease work time for providers and enumerators and to negate a duplication of efforts by not requiring surveys for the data that can be obtained through HMIS reports.

County staff also completed data review, clean up, and created and submitted the HUD count report. The reports required by HUD were reviewed by HPAC prior to submission.

For 2024, the data represented in the Winters and Rural area is counting any geocode that falls outside the city limits within Yolo County. Therefore, any individual survey that was completed outside the three major jurisdictions' city limits would be considered in the Winters/Rural count. In addition, the Winters/Rural count includes all small cities in Yolo County. This year was all automated surveys and when those surveys were completed it took the geocode location of their survey and uploaded it to the map, thus creating a larger population for Winters/Rural area. Any individual that took a survey that did not wish to provide their location gave us a latitude and longitude of (0,0), therefore indicating their location unknown.

Successes

- The survey is quick and easy to administer on a phone or tablet.
- The survey was simple which allowed staff/volunteers to navigate the survey without trouble.

Challenges

• Submitting the surveys took longer than expected with multiple surveys. Led to staff being unsure about if they were submitted or not because there was no confirmation message.

- There was rain during the count which made it hard to use the touch screen and may have impacted number of people counted.
- Data in HMIS not updated and therefore questions that the survey would have captured were not obtained. For example, demographic information including does the individual have a pet, does the individual have PTSD, does the individual have a criminal conviction and was the individual ever evicted. This information could be lacking in the visual observations as well.
- HUD changed the definitions of race/ethnicity to include more options. This impacted our ability to
 complete the Yolo County vs. Yolo Homeless graph as the US Census data no longer aligns with HUDs
 definitions of race/ethnicity. Currently, there is insufficient data during this transition. We are unable to
 determine countywide data for all populations. This impacts our ability to accurately identify racial
 inequities or overrepresented populations in the homeless system.

Recommended Improvements

- Provide sheltered individuals with the opportunity to complete an online survey.
- Include the GIS manager when developing the survey questions and through the data validation process.

Communications and Training

Training was provided to individuals assisting with conducting the 2024 Homeless Count to ensure consistent messaging among providers and enumerators about the count purpose and expressing needs for assistance.

Successes

Mandatory training was orchestrated well and organized otherwise would have been chaotic.

Challenges

 New staff created a lack of institutional knowledge that impacted the timing of training and communication about the PIT count.

Recommended Improvements

- Improve training by differentiating between folks new to the count and those who've conducted it for
 years and/or engage those who have conducted the PIT Count for years to lead the trainings to provide
 institutional knowledge.
- Provide consistent standards for conducting the PIT Count.
- Offer more than one training option.
- Start the planning process and messaging about the PIT Count much earlier.
- Send out survey early to determine when volunteers are available to meet and learn about the process.
- Include the GIS manager in PIT count trainings.

Appendix B

Data Tables

Homelessness on	Homelessness on a Single Night (January 24, 2024)							
	Davis	West Sacramento	Woodland	Winters and Rural	Total Countywide			
Sheltered	39	105	165	0	309			
Unsheltered	123	184	251	<i>7</i> 5	633			
Combined Total	162	289	416	7 5	942			

	2009	2011	2013	2015	2017	2019	2022	2024
			Shel	tered				
Davis Sheltered West	80	69	91	79	83	76	67	39
Sacramento Sheltered	29	19	39	87	87	107	185	105
Woodland Sheltered	93	117	146	138	80	75	113	165
Winters and Rural Sheltered	0	0	0	0	0	0	3	0
Sheltered Total	202	205	276	304	250	258	368	309
			Unsh	eltered				
Davis Unsheltered West	34	48	23	52	63	114	114	123
Sacramento Unsheltered	201	173	126	80	87	85	99	184
Woodland Unsheltered Winters and	52	34	40	54	51	163	154	251
Rural Unsheltered	2	8	9	8	8	35	11	75
Unsheltered Total	289	263	198	194	209	397	378	633
			Com	bined				
Davis Combined West	114	117	114	131	146	190	181	162
Sacramento Combined	230	192	165	167	174	192	284	289
Woodland Combined Winters and	145	151	186	192	131	238	267	416
Rural Combined	2	8	9	8	8	35	14	75
Combined Total	491	468	474	498	459	655	746	942

<u>Demographics</u>					
Household Status - Persons					
	Davis	West Sacramento	Woodland	Winters and Rural	Total Countywide
		Sheltered			
Persons in Households with Children	0	0	67	0	67
Persons in Households w/o Children - (includes single individuals)	39	105	98	0	242
Persons in Households with Children only	0	0	0	0	0
Sheltered Total	39	105	165	0	309
		Unsheltered			
Persons in Households with Children	4	3	2	9	18
Persons in Households w/o Children - (includes single individuals)	119	181	249	66	615
Unsheltered Total	123	184	251	75	633
		Combined			
Persons in Households w/ Children	4	3	69	9	85
Persons in Households w/o Children - (includes single individuals)	158	286	347	66	857
Persons in Households with Children only	0	0	0	0	0
Combined Total	162	289	416	75	942
Household Status – Household Type					
	Davis	West Sacramento	Woodland	Winters and Rural	Total Countywide
		Sheltered			
Households of 1 (w/o Children)	39	105	98	0	242
Households of 2 or more (with Children)	0	0	36	0	36
Households of 2 or more (w/o) Children	0	0	0	0	0
Sheltered Total	39	105	134	0	278
		Unsheltered			
Households of 1 (w/o Children)	98	152	208	35	493
. ,	98 1	152 1	208 1	35 1	493
Households of 2 or more (with Children)					
Households of 2 or more (with Children) Households of 2 or more (w/o Children)	1	1	1	1	4
Households of 2 or more (with Children) Households of 2 or more (w/o Children)	1 5	1	1	1 15	4 52
Households of 2 or more (with Children) Households of 2 or more (w/o Children) Unsheltered Total	1 5	1 13 166	1	1 15	4 52
Households of 2 or more (with Children) Households of 2 or more (w/o Children) Unsheltered Total Households of 1 (w/o Children)	1 5 104	1 13 166 Combined	1 19 228	1 15 51	4 52 549
Households of 1 (w/o Children) Households of 2 or more (with Children) Households of 2 or more (w/o Children) Unsheltered Total Households of 1 (w/o Children) Households of 2 or more (with Children) Households of 2 or more (w/o Children)	1 5 104	1 13 166 Combined	1 19 228 306	1 15 51 35	4 52 549 735

Gender					
	Davis	West Sacramento	Woodland	Winters and Rural	Total Countywide
		Sheltered			
Female	6	57	62	0	125
Male	33	47	85	0	165
Culturally Specific Identity	0	0	0	0	0
Transgender	0	0	0	0	0
Non-Binary	0	1	0	0	1
Questioning	0	0	0	0	0
Different Identity	0	0	0	0	0
More than One Gender	0	0	0	0	0
Unknown	0	0	18	0	18
Sheltered Total	39	105	165	0	309
		Unsheltered			
Female	18	55	79	10	162
Male	66	105	161	31	363
Culturally Specific Identity	0	0	0	0	0
Transgender	0	0	1	0	1
Non-Binary	0	0	0	0	0
Questioning	0	0	0	0	0
Different Identity	0	0	0	0	0
More than One Gender	0	0	0	0	0
Unknown	39	24	10	34	107
Unsheltered Total	123	184	251	75	633
		Combined			
Female	24	112	141	10	412
Male	99	152	246	31	528
Culturally Specific Identity	0	0	0	0	0
Transgender	0	0	1	0	1
Non-Binary	0	1	0	0	1
Questioning	0	0	0	0	0
Different Identity	0	0	0	0	0
More than One Gender	0	0	0	0	0
Unknown	39	24	28	34	125
Combined Total	162	289	416	75	942

Veteran Status								
	Davis	West Sacramento	Woodland	Winters and Rural	Total Countywide			
		Sheltered						
Yes	2	2	3	0	7			
No	3	5	11	0	19			
Unknown	34	98	151	0	283			
Sheltered Total	39	105	165	0	309			
Unsheltered								
Yes	1	3	13	0	17			
No	66	154	220	16	456			
Unknown	56	27	18	59	160			
Unsheltered Total	123	184	251	75	633			
Combined								
Yes	3	5	16	0	24			
No	69	159	231	16	475			
Unknown	90	125	169	59	443			
Combined Total	162	289	416	75	942			
Pregnant								
	Davis	West Sacramento	Woodland	Winters and Rural	Total Countywide			
		Sheltered						
Yes	0	Sheltered	1	0	2			
	0		1 11	0	2 19			
No		1						
No Jnknown	4	1 4	11	0	19			
No Unknown	4 35	1 4 100	11 153	0	19 288			
No Unknown Sheltered Total	4 35	1 4 100 105	11 153	0	19 288			
Yes No Unknown Sheltered Total Yes	4 35 39	1 4 100 105 Unsheltered	11 153 165	0 0	19 288 309			
No Unknown Sheltered Total Yes	4 35 39	1 4 100 105 Unsheltered 2	11 153 165	0 0 0	19 288 309			
No Unknown Sheltered Total Yes No Unknown	4 35 39 0 32	1 4 100 105 Unsheltered 2 127	11 153 165 3 214	0 0 0	19 288 309 5 374			
No Unknown Sheltered Total Yes	4 35 39 0 32 91	1 4 100 105 Unsheltered 2 127 55	11 153 165 3 214 34	0 0 0 0 1 74	19 288 309 5 374 254			
No Unknown Sheltered Total Yes No Unknown	4 35 39 0 32 91	1 4 100 105 Unsheltered 2 127 55	11 153 165 3 214 34	0 0 0 0 1 74	19 288 309 5 374 254			
No Unknown Sheltered Total Yes No Unknown Unsheltered Total	4 35 39 0 32 91	1 4 100 105 Unsheltered 2 127 55 184 Combined	11 153 165 3 214 34 251	0 0 0 1 74 75	19 288 309 5 374 254 633			
No Unknown Sheltered Total Yes No Unknown Unsheltered Total	4 35 39 0 32 91 123	1 4 100 105 Unsheltered 2 127 55 184 Combined 3	11 153 165 3 214 34 251	0 0 0 1 74 75	19 288 309 5 374 254 633			

Race									
	Davis	West Sacramento	Woodland	Winters and Rural	Total Countywide				
Sheltered									
American Indian/Alaska Native, or Indigenous	2	3	3	0	8				
American Indian, Alaska Native, or Indigenous & Hispanic/Latina/e/o	0	2	0	0	2				
Asian or Asian American	1	4	1	0	6				
Black, African American, or African	6	17	25	0	48				
Hispanic/Latina/e/o	2	6	29	0	37				
Native Hawaiian or Pacific Islander	0	0	1	0	1				
Native Hawaiian or Pacific Islander & Hispanic/Latina/e/o	0	0	1	0	1				
White	23	56	45	0	124				
White & Hispanic/Latina/e/o	4	10	29	0	43				
Multiple Races	1	4	1	0	6				
Unknown	0	3	30	0	33				
Sheltered Total	39	105	165	0	309				
		Unsheltered							
American Indian/Alaska Native, or Indigenous	2	4	3	0	9				
American Indian, Alaska Native, or Indigenous & Hispanic/Latina/e/o	0	1	0	O	1				
Asian or Asian American	2	o	3	0	5				
Black, African American, or African	2	16	25	0	43				
Hispanic/Latina/e/o	5	29	61	0	95				
Native Hawaiian or Pacific Islander	1	2	2	0	5				

Native Hawaiian or Pacific Islander & Hispanic/Latina/e/o	0	1	0	0	1
White	20	73	117	1	211
White & Hispanic/Latina/e/o	0	7	2	0	9
Multiple Races	3	7	1	0	11
Unknown	88	44	37	74	243
Unsheltered Total	123	184	251	75	633
		Combined			
American Indian/Alaska Native, or Indigenous	4	7	6	0	17
American Indian, Alaska Native, or Indigenous & Hispanic/Latina/e/o	0	3	0	0	3
Asian or Asian American	3	4	4	0	11
Black, African American, or African	8	33	50	0	91
Hispanic/Latina/e/o	7	35	90	0	132
Native Hawaiian or Pacific Islander	1	2	3	0	10
Native Hawaiian or Pacific Islander & Hispanic/Latina/e/o	0	1	1	0	2
White	43	129	162	1	335
White & Hispanic/Latina/e/o	4	17	31	0	52
Multiple Races	4	11	2	0	17
Unknown	88	47	67	74	276
Combined Total	162	289	416	75	942

Ethnicity								
	Davis	West Sacramento	Woodland	Winters and Rural	Total Countywide			
Sheltered								
Hispanic/Latino	6	16	48	0	70			
Non-Hispanic/Non-Latino	33	86	87	0	206			
Unknown	0	3	30	0	33			
Sheltered Total	39	105	165	0	309			
		Unshelte	red					
Hispanic/Latino	5	38	63	0	106			
Non-Hispanic/Non-Latino	30	102	151	1	284			
Unknown	88	44	37	74	243			
Unsheltered Total	123	184	251	75	633			
		Combine	ed					
Hispanic/Latino	11	54	111	0	1 <i>7</i> 6			
Non-Hispanic/Non-Latino	63	188	238	1	490			
Unknown	88	47	67	74	276			
Combined Total	162	289	416	75	942			

<u>Homeless Status</u>									
Sleeping Location									
	Davis	West Sacramento	Woodland	Winters and Rural	s Total Countywide				
	Sheltered								
Emergency Shelter: Year-Round Shelter	0	96	165	0	261				
Emergency Shelter: Seasonal Shelter	24	0	0	0	24				
Emergency Shelter: Hotel/Motel paid by Social Service Agency	0	0	0	0	0				
Transitional Housing	15	9	0	0	24				
Sheltered Total	39	105	165	0	309				
	Unsheltered	l							
Abandoned Building	0	0	6	0	6				
Building not meant for Sleeping	2	0	4	0	6				
Outside	15	104	156	14	289				
Car, Camper, RV with no hookups	11	38	42	1	92				
Someone Else's Home (outside, garage, shed)	2	5	10	0	17				
Unknown	93	37	33	60	223				
Unsheltered Total	123	184	251	75	633				

History of Homelessness in Yolo County									
Length of Stay in Yolo County									
	Davis	West Sacramento	Woodland	Winters and Rural	Total Countywide				
	Unsheltered								
Less than 1 Year	4	13	17	0	34				
1-3 yr	3	23	20	0	46				
4-6 yr	1	15	18	0	34				
7-10 yr	1	14	21	0	36				
11-13 yr	2	9	12	0	23				
14-20 yr*	10	34	60	1	105				
21-29 yr*	9	21	55	0	85				
30+*	1	2	0	0	3				
Unknown	92	53	48	74	267				
Unsheltered Total	123	184	251	75	633				

Reason for Coming to Yolo Cour	nty							
	Davis	West Sacramento	Woodland	Winters and Rural	Total Countywide			
Unsheltered								
Affordable Housing	1	3	1	1	6			
Family Here	5	30	50	6	91			
Friends Here	1	21	17	0	39			
Good Social Services	0	4	6	0	10			
Grew Up Here	12	40	83	5	140			
School	2	1	0	0	3			
Work	4	9	10	1	24			
Other	6	23	36	2	67			
Unknown	92	53	48	60	253			
Unsheltered Total	123	184	251	75	633			
Where Lived Immediately Prior	to Yolo Coun	ty						
	Davis	West Sacramento	Woodland	Winters and Rural	Total Countywide			
		Unsl	neltered					
Lived in Yolo County All Life	2	1	9	1	13			
Sacramento	6	54	45	1	106			
Other CA	12	28	34	7	81			
Other State	2	14	23	2	41			
Other Country	2	1	6	0	9			
Unknown	99	86	134	64	383			
Unsheltered Total	123	184	251	75	633			

		Adults Only							
Long-Term Homeless		ess at least 1 y West		Winters and	Tatal Country ide				
	Davis	Sacramento	Woodland	Rural	Total Countywide				
				heltered					
Yes	16	28	50	0	94				
No	2	77	92	0	171				
Unknown	21	0	0	0	21				
N/A - Children	0	0	23	0	23				
Sheltered Total	39	105	165	0	309				
Unsheltered									
Yes	21	63	86	0	170				
No	1	1	3	0	5				
Unknown	101	120	162	75	458				
N/A - Children	0	0	0	0	0				
Unsheltered Total	123	184	251	75	633				
			C	ombined					
Yes	37	91	136	0	264				
No	3	78	95	0	176				
Unknown	122	120	162	75	479				
N/A - Children	0	0	23	0	23				
Combined Total	162	289	416	75	942				
Frequently Homeless	(Homel	ess at least 4 o	occasions in	last 3 yrs)					
	Davis	West Sacramento	Woodland	Winters and Rural	Total Countywide				
		Jacianicino	S	heltered					
Yes	0	2	19	0	21				
No	0	103	90	0	193				
Unknown	39	0	50	0	89				
N/A - Children	0	0	6	0	6				
Sheltered Total	39	105	165	0	309				
			Un	ısheltered					
Yes	22	64	107	0	193				
No	10	50	118	1	179				
Unknown	91	70	26	74	261				
N/A - Children	0	0	0	0	0				
Unsheltered Total	123	184	251	75	633				
			C	ombined					
Yes	22	66	126	0	214				
N.I.	10	153	208	1	372				
No									
	130	70	76	74	350				
No Unknown N/A - Children	130 0	70 0	76 6	74 0	350 6				

Chronically Homeless per HUD Definition* (Frequently/Long-Term Homeless + Disab

	Davis	West Sacramento	Woodland	Winters and Rural	Total Countywide			
Sheltered								
Yes	8	57	25	0	90			
No	24	48	140	0	212			
Unknown	7	0	0	0	7			
N/A - Children	0	0	0	0	0			
Sheltered Total	39	105	165	0	309			
		Unsh	eltered					
Yes	26	118	193	1	338			
No	6	10	20	0	36			
Unknown	91	56	38	74	259			
N/A - Children	0	0	0	0	0			
Unsheltered Total	123	184	251	75	633			
		Com	bined					
Yes	34	175	218	1	428			
No	30	58	160	0	248			
Unknown	98	56	38	74	266			
N/A - Children	0	0	0	0	0			
Combined Total	162	289	416	75	942			

Health Status - Adu	ults Only							
Post-Traumatic Stress		l de la company						
	Davis	West Sacramento	Woodland	Winters and Rural	Total Countywide			
Sheltered								
Yes	1	0	3	0	4			
No	4	3	7	0	14			
Unknown	34	102	155	0	291			
N/A - Children	0	0	0	0	0			
Sheltered Total	39	105	165	0	309			
Unsheltered								
Yes	20	51	68	0	139			
No	12	67	50	1	130			
Unknown	91	66	133	74	364			
N/A - Children	0	0	0	0	0			
Unsheltered Total	123	184	251	75	633			
Combined								
Yes	21	51	71	0	143			
No	16	70	57	1	144			
Unknown	125	168	288	74	655			
N/A - Children	0	0	0	0	0			
Combined Total	162	289	416	75	942			

Serious Mental Illness (S	MI)				
	Davis	West Sacramento	Woodland	Winters and Rural	Total Countywide
		Shelte	red		
Yes	13	42	33	0	88
No	14	54	65	0	133
Jnknown	12	9	67	0	88
N/A - Children	0	0	0	0	0
Sheltered Total	39	105	165	0	309
		Unshelt	ered		
Yes	15	41	89	0	145
No	17	79	128	1	225
Jnknown	91	64	34	74	263
N/A - Children	0	0	0	0	0
Unsheltered Total	123	184	251	75	633
		Combi	ned		
Yes	28	83	122	0	233
No	31	133	193	1	358
Unknown	103	73	101	74	351
N/A - Children	0	0	0	0	0
Combined Total	162	289	416	75	942
Substance Use Disorder	(SUD)				
	Davis	West Sacramento	Woodland	Winters and Rural	Total Countywide
		Shelte	red		
Yes	21	39	21	0	81
No	6	58	79	0	143
Unknown	12	8	65	0	85
N/A - Children	0	0	0	0	0
Sheltered Total	39	105	165	0	309
		Unshelt	ered		
Yes	14	58	128	0	200
No	18	55	80	1	154
Unknown	91	71	43	74	279
N/A - Children	0	0	0	0	0
Unsheltered Total	123	184	251	75	633
Unsneitered Total			ned		
Unshelfered Total		Combi	iieu		
	35	Combi 97	149	0	281
Yes	35 24			0 1	281 297
Yes No		97	149		
Yes	24	97 113	149 159	1	297

Development Disability										
	Davis	West Sacramento	Woodland	Winters and Rural	Total Countywide					
		She	ltered							
Yes	20	18	9	0	47					
No	6	79	89	0	174					
Unknown	13	8	67	0	88					
N/A - Children	0	0	0	0	0					
Sheltered Total	39	105	165	0	309					
Unsheltered										
Yes	2	21	34	0	57					
No	27	91	172	1	291					
Unknown	94	72	45	74	285					
N/A - Children	0	0	0	0	0					
Unsheltered Total	123	184	251	75	633					
		Com	bined							
Yes	22	39	43	0	104					
No	33	170	261	1	465					
Unknown	107	80	112	74	373					
N/A - Children	0	0	0	0	0					
Combined Total	162	289	416	75	942					
Physical Illness or Disab	ility									
	Davis	West Sacramento	Woodland	Winters and Rural	Total Countywide					
		She	ltered							
Yes	26	63	48	0	137					
No	4	38	44	0	86					
Unknown	9	4	73	0	86					
N/A - Children	0	0	0	0	0					
Sheltered Total										
	39	105	165	0	309					
	39		165 eltered	0	309					
Yes	39			1	309 133					
Yes No		Unsh	eltered							
	14	Unsh 45	eltered 73	1	133					
No	14 15	Unsh 45 67	eltered 73 139	1 0	133 221					
No Unknown	14 15 94	Unsh 45 67 72 0 184	73 139 39 0 251	1 0 74	133 221 279					
No Unknown N/A - Children	14 15 94 0	Unsh 45 67 72 0 184	73 139 39 0	1 0 74 0	133 221 279 0					
No Unknown N/A - Children	14 15 94 0	Unsh 45 67 72 0 184	73 139 39 0 251	1 0 74 0	133 221 279 0					
No Unknown N/A - Children Unsheltered Total	14 15 94 0 123	Unsh 45 67 72 0 184	73 139 39 0 251	1 0 74 0 75	133 221 279 0 633					
No Unknown N/A - Children Unsheltered Total Yes	14 15 94 0 123	Unsh 45 67 72 0 184 Com	73 139 39 0 251 bined	1 0 74 0 75	133 221 279 0 633					
No Unknown N/A - Children Unsheltered Total Yes No	14 15 94 0 123	Unsh 45 67 72 0 184 Com 108 105	73 139 39 0 251 bined	1 0 74 0 75	133 221 279 0 633 270 307					

Co-occurring Mental Health & Substa	nce Use Disorde	ers (COD)								
	Davis	West Sacramento	Woodland	Winters and Rural	Total Countywide					
		Sheltered								
Yes	11	18	11	0	40					
No	20	58	65	0	143					
Unknown	8	29	89	0	126					
N/A - Children	0	0	0	0	0					
Sheltered Total	39	105	165	0	309					
Unsheltered										
Yes	6	21	62	0	89					
No	9	68	64	1	142					
Unknown	108	95	125	74	402					
N/A - Children	0	0	0	0	0					
Unsheltered Total	123	184	251	75	633					
		Combined								
Yes	1 <i>7</i>	39	73	0	129					
No	29	126	129	1	285					
Unknown	116	124	214	74	528					
N/A - Children	0	0	0	0	0					
Combined Total	162	289	416	75	942					
Disability Benefits										
Disability Benefits										
Disability Benefits	Davis	West Sacramento	Woodland	Winters and Rural	Total Countywide					
Disability Benefits	Davis	West Sacramento Sheltered	Woodland		Total Countywide					
Ves	Davis 8		Woodland 20		Total Countywide					
		Sheltered		and Rural						
Yes	8	Sheltered 30	20	and Rural	58					
Yes No	8 11	Sheltered 30 19	20 27	and Rural 0 0	58 57					
Yes No Unknown	8 11 20	Sheltered 30 19 56	20 27 118	o O O	58 57 194					
Yes No Unknown N/A - Children	8 11 20 0	Sheltered 30 19 56 0	20 27 118 0	0 0 0 0	58 57 194 0					
Yes No Unknown N/A - Children	8 11 20 0	30 19 56 0	20 27 118 0	0 0 0 0	58 57 194 0					
Yes No Unknown N/A - Children Sheltered Total	8 11 20 0 39	Sheltered 30 19 56 0 105 Unsheltered	20 27 118 0	0 0 0 0 0	58 57 194 0 309					
Yes No Unknown N/A - Children Sheltered Total Yes	8 11 20 0 39	30 19 56 0 105 Unsheltered	20 27 118 0 165	0 0 0 0 0 0 0 0 0 0 0 0 0 0 0 0 0 0 0	58 57 194 0 309					
Yes No Unknown N/A - Children Sheltered Total Yes No	8 11 20 0 39	\$\text{Sheltered}\$ 30 19 56 0 105 Unsheltered 29 84	20 27 118 0 165	0 0 0 0 0 0 1	58 57 194 0 309 77 167					
Yes No Unknown N/A - Children Sheltered Total Yes No Unknown	8 11 20 0 39 9 19 95	\$\text{Sheltered}\$ 30 19 56 0 105 Unsheltered 29 84 71	20 27 118 0 165	0 0 0 0 0 0 0 1 74	58 57 194 0 309 77 167 389					
Yes No Unknown N/A - Children Sheltered Total Yes No Unknown N/A - Children	8 11 20 0 39 9 19 95 0	30 19 56 0 105 Unsheltered 29 84 71 0	20 27 118 0 165 39 63 149	0 0 0 0 0 1 74 0	58 57 194 0 309 77 167 389 0					
Yes No Unknown N/A - Children Sheltered Total Yes No Unknown N/A - Children	8 11 20 0 39 9 19 95 0	\$\text{Sheltered}\$ 30 19 56 0 105 Unsheltered 29 84 71 0 184	20 27 118 0 165 39 63 149	0 0 0 0 0 1 74 0	58 57 194 0 309 77 167 389 0					
Yes No Unknown N/A - Children Sheltered Total Yes No Unknown N/A - Children Unsheltered Total	8 11 20 0 39 9 19 95 0	\$\text{Sheltered}\$ 30 19 56 0 105 Unsheltered 29 84 71 0 184 Combined	20 27 118 0 165 39 63 149 0	0 0 0 0 0 1 74 0 75	58 57 194 0 309 77 167 389 0 633					
Yes No Unknown N/A - Children Sheltered Total Yes No Unknown N/A - Children Unsheltered Total Yes	8 11 20 0 39 9 19 95 0 123	30 19 56 0 105 Unsheltered 29 84 71 0 184 Combined 59	20 27 118 0 165 39 63 149 0	0 0 0 0 0 0 1 74 0 75	58 57 194 0 309 77 167 389 0 633					
Yes No Unknown N/A - Children Sheltered Total Yes No Unknown N/A - Children Unsheltered Total Yes No	8 11 20 0 39 9 19 95 0 123	\$\frac{30}{19}\$ \$56 0 \$\text{105}\$ Unsheltered \$29 84 71 0 184 Combined \$59 103	20 27 118 0 165 39 63 149 0 251	0 0 0 0 0 0 0 0 0 0 0 0 0 0 0 0 0 0 0	58 57 194 0 309 77 167 389 0 633					

Income					
	Davis	West Sacramento	Woodland	Winters and Rural	Total Countywide
			Sheltered		
Yes	19	45	43	0	107
No	15	54	51	0	120
Unknown	5	6	71	0	82
N/A - Children	0	0	0	0	0
Sheltered Total	39	105	165	0	309
			Unsheltered		
Yes	6	15	25	0	46
No	2	94	173	1	270
Unknown	115	75	53	74	317
N/A - Children	0	0	0	0	0
Unsheltered Total	123	184	251	75	633
			Combined		
Yes	25	60	68	0	153
No	17	148	224	1	390
Unknown	120	81	124	74	399
N/A - Children	0	0	0	0	0
Combined Total	162	289	416	75	942
Eviction					
	Davis	West Sacramento	Woodland	Winters and Rural	Total Countywide
			Sheltered		
Yes	2	2	4	0	8
No	2	1	7	0	10
Unknown	35	102	154	0	291
N/A - Children	0	0	0	0	0
Sheltered Total	39	105	165	0	309
			Unsheltered		
Yes	6	45	78	0	129
No	20	75	137	1	233
Unline	97	64	36	74	271
Unknown			0	0	0
N/A - Children	0	0			
N/A - Children	0 123	0 184	251	75	633
N/A - Children			251 Combined		
N/A - Children Unsheltered Total	1 23		251	75	633
N/A - Children Unsheltered Total Yes	123	184 47 76	251 Combined		633
Unknown N/A - Children Unsheltered Total Yes No Unknown N/A - Children	1 23	184 47	251 Combined 82	0	633

Criminal Conviction									
	Davis	West Sacramento	Woodland	Winters and Rural	Total Countywide				
		Shelter	red						
Yes	4	1	4	0	9				
No	0	2	7	0	9				
Unknown	35	102	154	0	291				
N/A - Children	0	0	0	0	0				
Sheltered Total	39	105	165	0	309				
Unsheltered									
Yes	13	77	180	0	270				
No	18	43	35	1	97				
Unknown	92	64	36	74	266				
N/A - Children	0	0	0	0	0				
Unsheltered Total	123	184	251	75	633				
		Combin	ned						
Yes	17	78	184	0	279				
No	18	45	42	1	106				
Unknown	127	166	190	74	557				
N/A - Children	0	0	0	0	0				
Combined Total	162	289	416	75	942				
Foster Care									
Foster Care									
Foster Care	Davis	s West Sacramento	Woodland	Winters and Rural	Total Countywide				
Foster Care	Davis	s West Sacramento			Total Countywide				
Foster Care Yes	Davi s 0				Total Countywide				
		Shelter	ed	Rural					
Yes	0	Shelter 0	ed 0	Rural O	0				
Yes No	0 4	Shelter 0 3	ed 0 11	Rural 0 0	0 18				
Yes No Unknown	0 4 35	Shelter 0 3 102	0 11 1 <i>5</i> 4	0 0 0	0 18 291				
Yes No Unknown N/A - Children	0 4 35 0	Shelter 0 3 102 0	0 11 154 0 165	0 0 0 0	0 18 291 0				
Yes No Unknown N/A - Children	0 4 35 0	Shelter 0 3 102 0 105	0 11 154 0 165	0 0 0 0	0 18 291 0				
Yes No Unknown N/A - Children Sheltered Total	0 4 35 0 39	Shelter 0 3 102 0 105 Unshelte	0 11 154 0 165	Rural 0 0 0 0 0 0	0 18 291 0 309				
Yes No Unknown N/A - Children Sheltered Total	0 4 35 0 39	Shelter 0 3 102 0 105 Unshelte	0 11 154 0 165 ered	Rural 0 0 0 0 0 1	0 18 291 0 309				
Yes No Unknown N/A - Children Sheltered Total Yes No	0 4 35 0 39	Shelter 0 3 102 0 105 Unshelte 22 97	0 11 154 0 165 ered	Rural 0 0 0 0 0 1 0	0 18 291 0 309 69 296				
Yes No Unknown N/A - Children Sheltered Total Yes No Unknown	0 4 35 0 39 10 22 91	Shelter 0 3 102 0 105 Unshelte 22 97 65	0 11 154 0 165 ered	Rural 0 0 0 0 0 0 1 0 74	0 18 291 0 309 69 296 268				
Yes No Unknown N/A - Children Sheltered Total Yes No Unknown N/A - Children	0 4 35 0 39 10 22 91 0	Shelter 0 3 102 0 105 Unshelte 22 97 65 0	0 11 154 0 165 ered 36 177 38 0	Rural 0 0 0 0 0 0 1 0 74 0	0 18 291 0 309 69 296 268 0				
Yes No Unknown N/A - Children Sheltered Total Yes No Unknown N/A - Children	0 4 35 0 39 10 22 91 0	Shelter 0 3 102 0 105 Unshelte 22 97 65 0 184	0 11 154 0 165 ered 36 177 38 0	Rural 0 0 0 0 0 0 1 0 74 0	0 18 291 0 309 69 296 268 0				
Yes No Unknown N/A - Children Sheltered Total Yes No Unknown N/A - Children Unsheltered Total	0 4 35 0 39 10 22 91 0	Shelter 0 3 102 0 105 Unshelte 22 97 65 0 184 Combin	0 11 154 0 165 ered 36 177 38 0	Rural 0 0 0 0 0 0 1 0 74 0 75	0 18 291 0 309 69 296 268 0 633				
Yes No Unknown N/A - Children Sheltered Total Yes No Unknown N/A - Children Unsheltered Total	0 4 35 0 39 10 22 91 0 123	Shelter 0 3 102 0 105 Unshelte 22 97 65 0 184 Combin	0 11 154 0 165 ered 36 177 38 0 251	Rural 0 0 0 0 0 0 1 0 74 0 75	0 18 291 0 309 69 296 268 0 633				
Yes No Unknown N/A - Children Sheltered Total Yes No Unknown N/A - Children Unsheltered Total Yes No	0 4 35 0 39 10 22 91 0 123	Shelter 0 3 102 0 105 Unshelte 22 97 65 0 184 Combin 22 100	0 11 154 0 165 ered 36 177 38 0 251	Rural 0 0 0 0 0 0 74 0 75	0 18 291 0 309 69 296 268 0 633				

Victim of Domestic Violence- Ever Experienced								
	Davis	West Sacramento	Woodland	Winters and Rural	Total Countywide			
			Sheltered					
Yes	8	29	1 <i>7</i>	0	54			
No	20	69	77	0	166			
Unknown	11	7	70	0	88			
N/A - Children	0	0	1	0	1			
Sheltered Total	39	105	165	0	309			
Unsheltered								
Yes	18	31	73	0	122			
No	14	86	133	1	234			
Unknown	91	67	45	74	277			
N/A - Children	0	0	0	0	0			
Unsheltered Total	123	184	251	75	633			
			Combined					
Yes	26	60	90	0	176			
No	34	155	210	1	400			
Unknown	102	74	115	74	365			
N/A - Children	0	0	1	0	1			
Combined Total	162	289	416	75	942			
Victim of Domestic Violence- Homeless Because Fleeing								
Victim of Domestic \	/iolence- Homel	less Because Fleeing						
Victim of Domestic \	Violence- Homel Davis	less Because Fleeing West Sacramento	Woodland	Winters and Rural	Total Countywide			
Victim of Domestic \			Woodland Sheltered	Winters and Rural	Total Countywide			
Victim of Domestic \				Winters and Rural	Total Countywide			
	Davis	West Sacramento	Sheltered		·			
Yes	Davis	West Sacramento	Sheltered 16	0	43			
Yes No	Davis 8 20	West Sacramento 19 76	Sheltered 16 80	0	43 176			
Yes No Unknown	8 20 11	West Sacramento 19 76 10	16 80 68	0 0 0	43 176 89			
Yes No Unknown N/A - Children	8 20 11 0	19 76 10 0 105	16 80 68 1	0 0 0 0	43 176 89 1			
Yes No Unknown N/A - Children	8 20 11 0	19 76 10 0 105	16 80 68 1	0 0 0 0	43 176 89 1			
Yes No Unknown N/A - Children Sheltered Total	Davis 8 20 11 0 39	West Sacramento 19 76 10 0 105	16 80 68 1 165 Unsheltered	0 0 0 0	43 176 89 1 309			
Yes No Unknown N/A - Children Sheltered Total Yes	Davis 8 20 11 0 39	West Sacramento 19 76 10 0 105	\$\text{Sheltered}\$ 16 80 68 1 165 Unsheltered 26	0 0 0 0 0	43 176 89 1 309			
Yes No Unknown N/A - Children Sheltered Total Yes No	Davis 8 20 11 0 39	West Sacramento 19 76 10 0 105	16 80 68 1 165 Unsheltered 26	0 0 0 0 0	43 176 89 1 309			
Yes No Unknown N/A - Children Sheltered Total Yes No Unknown	Davis 8 20 11 0 39	19 76 10 0 105	\$\text{Sheltered}\$ 16 80 68 1 165 Unsheltered 26 181 44	0 0 0 0 0	43 176 89 1 309 47 311 275			
Yes No Unknown N/A - Children Sheltered Total Yes No Unknown N/A - Children	Davis 8 20 11 0 39 11 20 92 0	19 76 10 0 105	\$\text{Sheltered}\$ 16 80 68 1 165 Unsheltered 26 181 44 0	0 0 0 0 0 0 1 74	43 176 89 1 309 47 311 275			
Yes No Unknown N/A - Children Sheltered Total Yes No Unknown N/A - Children	Davis 8 20 11 0 39 11 20 92 0	19 76 10 0 105	Sheltered 16 80 68 1 165 Unsheltered 26 181 44 0	0 0 0 0 0 0 1 74	43 176 89 1 309 47 311 275			
Yes No Unknown N/A - Children Sheltered Total Yes No Unknown N/A - Children Unsheltered Total	8 20 11 0 39 11 20 92 0 123	19 76 10 0 105 10 109 65 0 184	Sheltered 16 80 68 1 165 Unsheltered 26 181 44 0 251 Combined	0 0 0 0 0 0 1 74 0	43 176 89 1 309 47 311 275 0			
Yes No Unknown N/A - Children Sheltered Total Yes No Unknown N/A - Children Unsheltered Total Yes	Davis 8 20 11 0 39 11 20 92 0 123	19 76 10 0 105 10 109 65 0 184	Sheltered 16 80 68 1 165 Unsheltered 26 181 44 0 251 Combined 42	0 0 0 0 0 0 1 74 0 75	43 176 89 1 309 47 311 275 0 633			
Yes No Unknown N/A - Children Sheltered Total Yes No Unknown N/A - Children Unsheltered Total Yes No	11 20 92 0 123	19 76 10 0 105 10 109 65 0 184	\$heltered 16 80 68 1 165 Unsheltered 26 181 44 0 251 Combined 42 261	0 0 0 0 0 0 1 74 0 75	43 176 89 1 309 47 311 275 0 633			

Animal Ownership									
	Davis	West Sacramento	Woodland	Winters and Rural	Total Countywide				
Sheltered									
Yes	0	0	1	0	1				
No	4	4	10	0	18				
Unknown	35	101	154	0	290				
N/A - Children	0	0	0	0	0				
Sheltered Total	39	105	165	0	309				
		Unsh	eltered						
Yes	9	57	57	0	123				
No	42	64	159	1	266				
Unknown	72	63	35	74	244				
N/A - Children	0	0	0	0	0				
Unsheltered Total	123	184	251	75	633				
		Com	bined						
Yes	9	57	58	0	124				
No	46	68	169	1	284				
Unknown	107	164	189	74	534				
N/A - Children	0	0	0	0	0				
Combined Total	162	289	416	75	942				

Homeless Point in Time Count 2024 Link and QR Code for Survey

https://acrobat.adobe.com/id/urn:aaid:sc:va6c2:ffb69705-fb91-4c7e-a2fb-43c44ec2de6d