

YOLO COUNTY 2007-2008 ANNUAL REPORT



OUR VISION 2022

Yolo County 2022 has preserved agriculture and used open space and natural areas to separate our distinctive communities.

Yolo County 2022 is a place for healthy living supported by easy mobility and a 21st century technology community.

Yolo County 2022 has a strong local economy and an abundance of water.

OUR MISSION

The mission of Yolo County is to provide responsive county services and to be financially sustainable. We engage our residents and partner with our community.

OUR CORE VALUES

Service Performance Integrity Responsibility Innovation Teamwork

TABLE OF CONTENTS 2007-2008

Message from the County Administrator	4
Services Provided by Yolo County	5
Goals 2012 and Achievements in 2007-2008	6
County of Yolo Organization	10
Department Responsibilities and Key Measurements	11
General Government	11
Board of Supervisors	11
County Administrator	12
Assessor	12
Auditor-Controller/Treasurer-Tax Collector	12
Clerk-Recorder	13
County Counsel	13
General Services	13
Human Resources	14
Information Technology	14
Library	14
Law & Justice	15
Child Support Services	15
District Attorney	15
Probation	16
Public Defender	
Public Guardian/Administrator	17
Sheriff-Coroner	17
Health & Human Services	
Alcohol, Drug & Mental Health	
Employment & Social Services	18
Health	
Planning & Public Works	20
Agriculture, Parks & Resources	
Agriculture and Weights & Measures	21
Cooperative Extension	21
Parks & Resources	
Operating Indicators	
Citizen's Financial Report	23

Message from the County Administrator

January 2009

This annual report represents significant accomplishments made in fiscal year 2007-2008 in achieving the goals of the Board of Supervisors, as outlined in the county's strategic plan (see page 6 for more information on the strategic plan). One subset of the Board's strategic plan vision for our future is a county which supports 21^{st} century technology. With this in mind, the county took great strides this year to upgrade its technology, especially as it relates to creating more accessible and open government.



- Early in the year, we began streaming Board of Supervisors meetings online to provide the community better access to the business of the Board of Supervisors. For those without Internet access, all seven Yolo County branch libraries provide public computers.
- All branch libraries now also provide wireless (WiFi) Internet access—a public benefit originally established for public safety purposes to aid Sheriff's deputies working in remote areas of the county.
- An e-subscription service was added this year to over 50 pages on the county's Web site. This service allows the public to receive e-mail notification of updates to specific Web pages such as health alerts, election candidate filings, crop statistics, food recalls, most wanted lists and press releases, just to name a few.
- This year the county Web site was redesigned and updated to include the latest technological bells and whistles. The Web site redesign project met one of the Board's top Strategic Plan priorities from 2007 with the intent of building a stronger connection with the community.
- Continuing the effort of open government, the annual report, which outlines the county's many achievements and key measurements, has been formatted this year to highlight our accomplishments consistent with the Board of Supervisors goals for the year 2012.

Countywide, efforts continue to meet the objectives of the strategic plan. The current serious economic downturn, however, will be challenging for the county. Reduced resources will limit the services we provide at a time when the need for our services is rising. Despite these hurdles, which will be significant for the next few years, the Board of Supervisors and all county employees remain committed to serving the residents of Yolo County to the best of our abilities.

On behalf of the entire Yolo County organization, it is my privilege to present the Yolo County 2007-2008 Annual Report – a mere snapshot of the many accomplishments of our Yolo County workforce.

SERVICES PROVIDED BY YOLO COUNTY

With 8.7 employees per 1,000 residents, Yolo County provides, throughout the county, all the services listed below by playing three very different roles: (1) as a regional government, the county provides countywide services, including elections, criminal prosecutions and public health; (2) for the residents of the unincorporated areas, Yolo County provides all municipal services a city would provide, including patrol services, trash collection, and road maintenance; and (3) as a political subdivision of the state, the county provides state and federal services including child protective services, food stamps, and mental health services.

(1) Countywide Services

Adult Detention (Jail) Agricultural Commissioner Aid to Victims of Crime and Violence AIDS Education, Prevention, Testing Animal Regulation Assessor Auditor-Controller **Child Abductions** Communicable Disease Control Cooperative Extension Coroner/Medical Examiner **District Attorney (Prosecution) Domestic Violence** Elections **Emergency Children's Shelters** Environmental Health Environmental Protection Programs Epidemiology Flood Control Forensic Labs Hazardous Waste Collection Homeless Shelters **Immunizations** Indigent Burials Juvenile Detention Juvenile Justice Programs Landfill/Recycling Law Library Livestock Inspector Local Agency Formation Commission Probation (Juvenile and Adult) **Public Administrator** Public Defender Public Guardian-Conservator Recorder/Vital Statistics **Regional Parks** Treasurer/Tax Collector Weights and Measures Veteran's Services

(2) Municipal Services

Airports **Building Inspector/Code Enforcement** Building Permits/Plan Checking County Clerk/City Clerk County Counsel/City Attorney **Disaster Preparedness Economic Development Emergency Services Fire Protection** Housing Library Services Parks and Recreation Pest Control Planning and Zoning Police Protection Sewers Street Lighting/Maintenance Street Trees/Landscaping Streets/Roads/Highways/Storm Drains Water Delivery Weed Abatement

(3) Statewide Services

Adult Protective Services Anti-Tobacco Programs California Children's Services **CalWORKS** Child Care Licensing Child Health and Disability Program Child Protective Services **Child Support Services Drug and Alcohol Abuse Services** Family Planning Food Stamps Foster Care Foster Grandparents **General Assistance In-Home Support Services** Job Training Maternal and Child Health Medical Care Services Medically Indigent Adults Mental Health Services Public Health/Laboratory Women, Infants and Children (WIC)





In 2007, the Board of Supervisors, along with the County Administrator, department heads and staff, embarked on an ambitious strategic planning process to establish clear guidance and direction for actions of the county. This process established a vision for Yolo County in 15 years (2022) which contained the following:

Yolo County has preserved agriculture and used open space and natural areas to separate our distinctive communities. Yolo County is a place for healthy living supported by easy mobility and a 21st century technology community. Yolo County has a strong local economy and an abundance of water. A great place to call home!


The following goals were adopted for the year 2012 in an effort to achieve this desired future for Yolo County:

- Financially sustainable county government
- Environmentally sensitive and quality county infrastructure, facilities and technology
- Top quality workforce providing responsive services
- Preservation of agriculture and open spaces with planned development
- Partnering for a successful Yolo County
- A safe and healthy community

Since the original strategic planning process, which now occurs annually, the county has realized many accomplishments in support of the above established goals. The following are just a few of the many significant accomplishments made in fiscal year 2007/08 through the collective efforts of the Yolo County Board of Supervisors, the directors of all 24 departments and all county employees.

Financially sustainable county government

- ☑ The Board of Supervisors enhanced its legislative advocacy efforts.
- ☑ The County Administrator's office created and recommended a balanced and prudent budget for fiscal year 2008-09 that met all legal requirements and policies adopted by the Board of Supervisors.
- ☑ The Auditor-Controller/Treasurer-Tax Collector's office completed an audit of the county's payroll system and implemented tools to monitor the county's fiscal health.
- ☑ The Clerk-Recorder's office implemented near real time, off-site backup system of filings and recordings.
- ☑ The Probation Department increased revenues through additional contract fees and charges, federal and state reimbursements, and grant funds and significantly increased collection of fines and victim restitution. Additionally, they supported a community volunteer program that provides resources for the care and support of offenders in juvenile hall, saving the county over \$40,000 in 2007-2008.



- ☑ The Public Defender, District Attorney, Sheriff-Coroner, Probation and Alcohol, Drug & Mental Health departments collaborated on Alternatives to Incarcerations for Mentally III and Mentally III Offender Crime Reduction grants for enhanced services to mentally III clients.
- ☑ The Alcohol, Drug & Mental Health Department significantly reduced utilization of costly 24/7 facilities for the severely mentally ill from an average daily census of 107 to 93.

Environmentally sensitive and quality county infrastructure, facilities and technology

- ☑ The Board of Supervisors took a leadership role in "green" policy development, drafted a ten-year capital improvement plan and initiated an e-mail subscription service.
- ☑ The County Administrator's Office, with assistance from departments, spearheaded the update of the county Web site.
- ☑ The Assessor's office established a system to capture plot plans into an electronic format and instituted electronic filing.
- ☑ The General Services Department received "Climate Action Leader" status from the California Climate Action Registry, became an Environmental Protection Agency (EPA) "Green Power Energy Partner" and received an award from the EPA for the Solar Green Power project.
- ☑ The Information Technology Department extended microwave, data and telephone redundancy to additional locations and enhanced disaster recovery capabilities. The department also provided wireless capabilities at all library branches.



- ☑ The Library realized overwhelming support for improvements at the Mary L. Stephens Davis Branch Library as evidenced by the passage of Measure P with a 73.2% majority. In addition to these improvements, significant progress was made in the process of building of new libraries in West Sacramento and Winters.
- ☑ The Sheriff-Coroner's Department completed installation of digital surveillance systems and mobile data computers in patrol vehicles.
- ☑ The Planning & Public Works Department updated the five-year maintenance and capital improvement plan for roads and bridges, completed the Huff's Corner levee reconstruction on Cache Creek and completed a "safe routes to school" improvement project for Highway 113 in Knights Landing.
- ☑ The Parks & Resources Department initiated facility improvement projects at Capay Open Space Park, Esparto Community Park, Grasslands Regional Park and Putah Creek Fishing access sites.

Top quality workforce providing responsive services

- ☑ The Board of Supervisors and the Human Resources Department completed six labor agreements.
- ☑ The Human Resources department integrated the S.P.I.R.I.T (Service Performance Integrity Responsibility Innovation Teamwork) core values into recruitment and recognition programs.
- ☑ The Department of Employment & Social Services developed and implemented a Customer Complaint Policy and tracking system to address customer issues in a consistent and timely manner, reconfigured its lobby to incorporate a customer service team to provide better customer service, and developed and conducted surveys of customers and staff to evaluate customer service.
- ☑ The Planning & Public Works Department, in collaboration with the Economic Development Division, developed a more user-friendly and streamlined permit process.

Preservation of agriculture and open spaces with planned development

- ☑ The Board of Supervisors adopted a preferred land use alternative for the General Plan Update, a roads capital investment program, and the Integrated Regional Water Management Plan. The Board also created a new Parks & Resources Department.
- ☑ The Planning & Public Works Department demonstrated substantial progress in the update of the General Plan.
- ☑ The Agriculture Department implemented the Yolo County Agriculture Marketing Initiative and participated as the California Agricultural Commissioner representative on the Certified Farmer's Market Advisory Board.
- ☑ The Agriculture Department also made efforts to reduce roadside broadleaf weed control chemical usage and continued to work with the Yolo County Subwatershed Group to address meeting the water quality objectives as set by the Regional Water Quality Control Board. Similarly, Cooperative Extension published an award winning publication to assist local growers to improve their production practices while protecting ground water quality and adapting to new quality regulations. Cooperative Extension trained over 100 growers on management practices for protecting surface waters from pesticide pollutants.
- ☑ Cooperative Extension initiated research into new oilseed crops for the region, thereby identifying alternative crops and feedstocks for new local biodiesel plants. They also initiated new projects and obtained grants to support local commodity research in pear and wine grape plant pathology.
- ☑ The Parks & Resources department took a lead role in assisting the Board of Supervisors in addressing Delta governance and issues affecting Yolo County water, agriculture, habitat, recreation, development and economy.



Partnering for a successful Yolo County

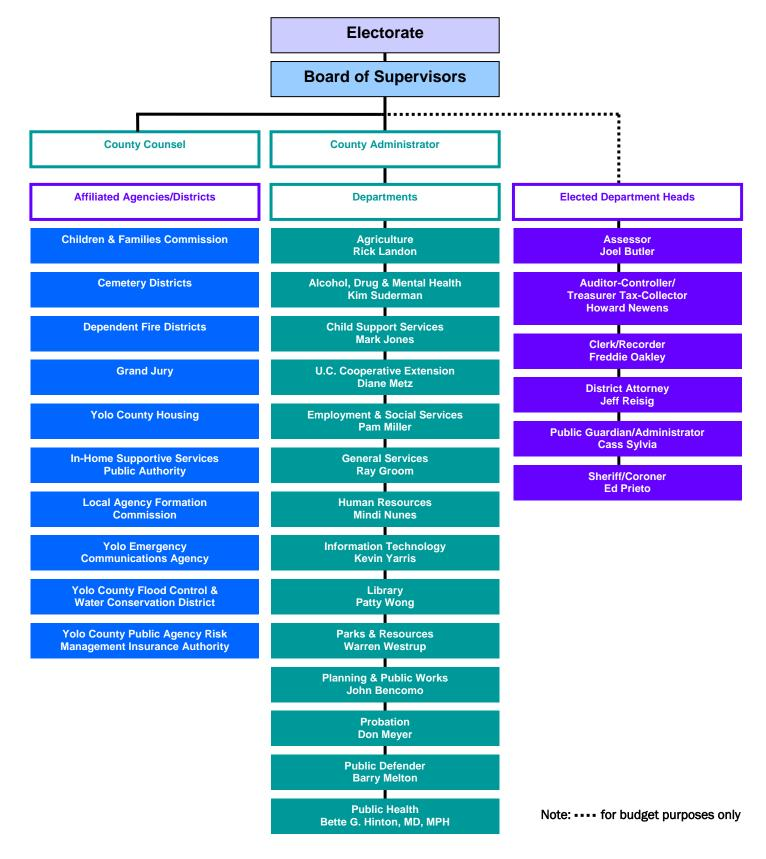
- ☑ The Board of Supervisors improved communications with criminal justice agencies.
- ☑ The County Counsel's office continued to assist with the Yolo County Housing transition.
- ☑ The Public Guardian-Public Administrator's office established a new relationship with the Knights Landing Cemetery District where the new indigent monument and burial program is located.
- ☑ The Alcohol, Drug & Mental Health Department created stronger and more accountable relations with community-based organizations by contracting out a large methamphetamine grant for rural services.
- ☑ The Health Department continued to strengthen its ability to prevent and respond to threats to community health and safety by completing response plans, developing surge capacity partnerships with local hospitals and clinics, and by participating in exercises with partner agencies.
- ☑ The Planning & Public Works Department established franchise agreements with waste contractors for unincorporated areas and initiated dialogue with the cities and the University of California at Davis to develop waste stream commitments as well as limited out-of-county waste contracts.

A safe and healthy community

- ☑ The Board of Supervisors conducted the first regional Summit on Aging and supported enhancement of the county's emergency preparedness efforts.
- ☑ The Human Resources Department and the Office of Emergency Services implemented standardized employee identification badges to assist in identifying employees in the event they must act as emergency disaster service workers.
- Along with participating as one of the three pilot counties to successfully convert to a new California Child Support Automation System intended to improve the ability to locate individuals and collect child support by interacting with other state and federal systems, the Child Support Services Department was one of the pilots of a new statewide call routing system and automated access to account information over the phone.
- ☑ The District Attorney's Office committed to several specific goals, all of which have been accomplished. Crime charging policies were modified to implement the statewide standard of "proof beyond a reasonable doubt," thereby increasing the felony conviction rate by 8% over the previous year. Heightened emphasis on serious crime led to a 58% increase in the number of felony jury trials held in Yolo County and a 50% increase in the average prison sentence for violent offenders.
- ☑ The Probation Department enhanced public safety by providing in-home supervision and other services to approximately 5,000 adult and juvenile offenders.
- ☑ The Health Department developed a competent public health nursing workforce by enhancing the division's policies, procedures, performance standards and training, and by continuing the public health nurse scholarship program.



YOLO COUNTY ORGANIZATION





Yolo County Board of Supervisors 2009 Supervisor Matt Rexroad, District 3, Supervisor Jim Provenza, District 4 Vice-Chairwoman Helen M. Thomson, District 2, Chair Michael H. McGowan, District 1 Supervisor Duane Chamberlain, District 5

Board of Supervisors

The Board of Supervisors is the duly elected legislative executive body for the County of Yolo. The Board sets and adopts policies, and establishes and oversees programs on a variety of issues which include law and justice, health and mental health, social services, land use, transportation, water resources and flood management, agriculture, economic development, emergency services, national, state, tribal and city intergovernmental relations, libraries, air quality, and areas of general governance. Based on these policies, the Board of Supervisors fixes salaries, appropriates funds, and adopts annual budgets for all departments.

The five members of the Board of Supervisors are elected by district. Supervisors are non-partisan and serve four-year terms.

In Yolo County, members of the Board of Supervisors also sit on the governing bodies for Yolo County Housing, the In-Home Support Services Public Authority, the Yolo County Financing Corporation, eight county service areas and 13 fire districts.

In addition, the Board of Supervisors participates in a number of joint powers authorities with other local governments, including the Yolo-Solano Air Quality Management District, Sierra-Sacramento Valley Emergency Services Agency and the Sacramento Regional Sanitation District.

Further, members of the Board participate in regional and statewide organizations including the California State Association of Counties (CSAC), the Delta Protection Commission, the Port of Sacramento, the Yolo County Transportation District, the Sacramento Area Commerce and Trade Organization, the CSAC Finance Corporation, the Area 4 Agency on Aging, the Northern Water Association and the Sacramento Area Council of Governments.



County Administrator

The County Administrator's Office implements the policies of the county organization as set by the Board of Supervisors as well as providing executive management for county departments and agencies. The County Administrator is responsible for the development, preparation and management of the annual recommended budget; assistance with policy development and participating in and cooperating with various local, regional and statewide organizations. The office is also responsible for the overall administration, management and support functions for the county and specifically, Clerk of the Board, tribal affairs, intergovernmental affairs, public information, economic development, the Office of Emergency Services (OES) and the Clerk of the Board.

Did you know the County Administrator's Office...

- Via the Office of Emergency Services, coordinated the 5,950 hours county employees spent in the completion of various emergency management courses
- Published 12 newspaper columns in 3 newspapers on county services and programs
- Broadcast 133 press releases on county business
- Tracked 84 bills in the state legislature, took positions on 24 bills. Note: no bills Yolo County opposed passed the legislature and 13 bills we supported passed the legislature

Assessor

The Assessor's office is responsible for determining the assessed value of all taxable real and personal property located within the boundaries of Yolo County. The department annually prepares the local assessment roll that is used to compute property tax bills.

Did you know the Assessor's Office...

- Processed property tax assessments valued at \$19.7 billion
- Processed 30,435 homeowner's exemption claims
- Processed 8,099 supplemental property tax assessments
- Completed 64,769 local roll units
- Reviewed 12,300 properties for declines in value for the 2008-09 roll

Auditor-Controller Treasurer-Tax Collector

The Office of the Auditor-Controller/Treasurer-Tax Collector is responsible for the treasury management, general accounting, property tax collection, financial reporting, auditing, cost accounting, budgeting, property tax accounting, payroll, debt management and countywide collection services.

Did you know the Auditor-Controller/Treasurer-Tax Collector's Office...

- Processed approximately 134,200 transactions including payments to all county vendors and employee payroll
- · Conducted 15 audit related projects
- Issued approximately 60,000 property tax bills and collected \$269 million in property taxes
- Managed the county treasury pool (average balance of \$290 million) with an annual rate of return of approximately 6%
- Collected \$1.5 million of revenue assigned to Collection Services with an 8% increase in collection of county revenues

Clerk-Recorder

The County Clerk-Recorder's office oversees both the Clerk/Recorder and Elections departments. The responsibilities of the Clerk/Recorder including processing and maintaining many types of records such as official land title records, vital statistics, notaries, fictitious business names, process servers, and more. The Elections Department maintains the roll of registered voters and is responsible for setup and oversight of elections affecting Yolo County. The department also plays a critical role in educating the public on elections process and encouraging voter registration and voting.

Did you know the Clerk-Recorder's Office...

- Elections held 3 major elections
- Uniform District Law/School election was held for 84,900 voters within affected school districts
- Presidential primary held for 90,700 county voters,
- The Recorder's division recorded 44,566 documents
- Filed 1,321 fictitious business statements
- Issued 816 marriage licenses
- Performed 268 marriage ceremonies
- Processed 3,996 passport applications
- Provided 22,779 copies of documents, maps and vital records to the public



County Counsel

The Office of the County Counsel provides civil legal representation to the Board of Supervisors, the County Administrator's Office, county departments and agencies, as well as to the boards and staff of several special districts and specified public entities.

Did you know the County Counsel's Office...

- Provided 10,186 hours of legal services to county departments
- 2,743 hours legal services provided to noncounty agencies

General Services

The General Services Department constructs, manages and maintains all county facilities; coordinates and oversees purchasing, printing and reprographics; and provides courier services. The department also manages the county airport, utilities, and fleet services.

Did you know the General Services Department...

- Provided maintenance/remodeling to 54 countyowned buildings (1.36+ million sq. ft.)
- Received and acted on 3,411 facility work orders
- Surplused 150 aged vehicles
- Conducted 120 smog checks
- Completed approximately 3,700 vehicle repair work orders
- Managed 35,000 fuel transactions
- \$20,870,000 estimated total purchase order/ contract value
- Processed 1,200 printing requisitions (2,477,648 pages)
- Processed 95 signage requests

Human Resources

The Human Resources Department is responsible for a broad spectrum of work involved in recruiting, selecting, developing and retaining a high quality workforce for county government.

Did you know the Human Resources Department...

- The county employed 1,580 people
- 313 people were appointed this year to county positions
- Processed 8,088 job applications
- Employee turnover rate was 11.5% compared to 12% in the prior year


Information Technology

The Information Technology Department oversees the operations and maintenance of the county's technology infrastructure including hardware, software, and telecommunications support. The department also provides these services to several client districts and agencies.

Did you know the Information Technology Department...

Information Technology

- Completed 18,804 helpdesk calls
- Blocked 18,804,822 spam emails
- Received 22,648,615 e-mails
- Blocked or quarantined 23,661 viruses
 <u>Telecommunications</u>
- Maintained 3,446 telephones
- Maintained 3,640 voicemail boxes (1,152 are automated attendant application mailboxes)
- Received 970 work order requests and 133 trouble tickets
- Managed/maintained 88.5 miles of cable routes



Library

The Yolo County Library provides library services to all areas of the county except the City of Woodland, which provides its own library services. Branch libraries are located in the communities of Clarksburg, Davis, Esparto, Knights Landing, West Sacramento, Winters and Yolo.

Did you know the Library...

- Circulated 1,308,150 books, periodicals, DVDs, and CDs
- Issued 86,279 library cards
- Received 631,000 visitors to the library
- Answered 68,741 questions from the public
- 12,000 donations added to library collection. Processed additional 26,205 items for total collection of 367,298
- Archive usage has increased by 30% over the past five years, including genealogical, historical, legal and property ownership requests

DEPARTMENT RESPONSIBILITIES & KEY MEASUREMENTS Law & Justice 2007-2008

Child Support Services

The Child Support Services (CSS) Department determines parentage, establishes orders for support and medical coverage, and collects and distributes funds from absent parents who have a financial responsibility to support their children.

Did you know the Child Support Services...

Note: CSS has been piloting the new statewide computer system since May 2007. The system currently has limited and inaccurate data and audit capabilities. Therefore, it is not possible to determine progress on collections or federal performance measures. The state is aware of these deficiencies and CSS is actively assisting the state to resolve these issues.



District Attorney

The District Attorney is the county's chief criminal prosecutor. A chief investigator, chief deputy district attorney and chief of finance and administration lead the department's three major units: investigations, prosecutions, and finance and administration.

Did you know the District Attorney's Office...

Child Abduction Unit

- Handled 309 new cases
- Recovered 46 children and returned to the custodial parent
- Handled 63 interstate cases involving children taken out of California or brought into California from another state
- Handled 12 international cases involving children taken out of the U.S. into another country

Criminal Prosecution Unit

- Handled 1,971 felony, 4,836 misdemeanor and 2,038 traffic court cases
- Victim Restitution program returned \$350,766 to victims
- Check Prosecution program collected \$336,326 to return to businesses, merchants and citizens
- Identified 112 unlicensed contractors/unlicensed contractors operating without insurance
- DA Victims Service Unit
- Handled 1,188 victims of violent crime cases, not including domestic violence
- Served 171 survivors of homicide victims
- Served 131 adult sexual assault victims
- Handled 309 assault cases
- Served 208 child sexual abuse victims (under 18 years old)
- Served 60 associated with injury/death from DUI/ DWI

Elder Abuse Unit

- Handled 99 active cases in the DA vertical prosecution unit
- Conducted 100 community outreach events for seniors to help them recognize and avoid fraud and ID theft
- Assisted 119 seniors that had become victims or had been approached relating to fake checks, sweepstakes, telephone, mail and Internet scams

DEPARTMENT RESPONSIBILITIES & KEY MEASUREMENTS LAW & JUSTICE 2007-2008



Probation

Responsibilities of the Probation Department include supervision of both juvenile and adult offenders who have been placed on probation by the courts; working in the community prevent criminal activity; providing intervention programs for youth offenders; and operating the juvenile detention facility, work alternative sentencing program, and transportation unit.

Did you know the Probation Department...

- Served 45 minors through Juvenile Drug Court and Intervention program
- Served 39 minors in Yolo County Construction Program
- Served 19 minors through Juvenile Violence Court and Intervention Program
- Supervised 71 minors in out-of-home placement. 53 new placements where made
- 959 adults successfully completed the Work Alternative Sentencing Program working 97,720 hours generating \$412,961 in state, county and local contract fees and \$3,819 in recycling program revenue
- Collected \$219,883 in Work Project Jail Release fees and \$27,223 in Work Project Enrollment fees
- Transported 306 adult offenders resulting in 19,675 trip miles and 871.99 trip hours
- Transported 1,802 juvenile offenders resulting in 28,854 trip miles and 4,593.34 trip hours


Public Defender

The Public Defender's Office provides legal services to indigent persons accused of felony and misdemeanor criminal violations; juveniles prosecuted for alleged conduct that would be criminal if they were adults; parents, legal guardians and children when children are detained by Child Welfare Services for alleged abuse or neglect; proposed mental health conservatorship cases and other persons whose liberty or parenting interest may be affected by the government.

Did you know the Public Defender's Office...

The Public Defender's Office represented 74% of felony defendants and 81% of represented misdemeanor defendants on the Yolo County Superior Court docket including representation in the following newly opened and reopened cases:

- 3,722 felony cases
- 4,265 misdemeanor cases
- 843 juvenile delinquency cases
- 235 juvenile dependency cases
- 189 LPS conservatorship cases
- 19 probate conservatorship cases
- other matters for a total of 9,278 cases



DEPARTMENT RESPONSIBILITIES & KEY MEASUREMENTS LAW & JUSTICE 2007-2008

Public Guardian/Administrator

By court order, the office of the Public Guardian/ Public Administrator manages the estates and/or affairs of persons who cannot care for themselves due to serious physical illness, mental illness or other disability. Public Administrator services include managing the indigent burial/creation program and handling the estates of persons who die in Yolo County without a will, or without a relative in the state willing or able to act as administrator. In addition, this department oversees the County Veterans Service Office, assisting veterans and their eligible dependents in accessing Veterans Administration benefits.

Did you know the Public Guardian/Administrator's Office...

Public Guardian/Public Administrator

- 159 people were managed on public conservatorship
- 24 on public conservatorship have worked to receive assertive community treatment to help them live more independently in the community. Of those 24 on public conservatorship, by year's end 10 were discharged
- The Indigent Cremation/Burial program served an average of 100 residents, averaging two a week
- Department saw and estimated 7,000 people Veterans Service Office
- Provided veterans benefit services to 10,170 with approximately 5,432 spouses and 2,819 children
- Generated \$3,357,684 in new benefit payments
- Generated \$1,933,965 in one-time benefits
- Generated \$392,736 in Medi-Cal cost avoidance
- Generated \$684,154 in tuition and fee waivers at the local California state colleges and universities



Sheriff-Coroner

The Office of the Sheriff-Coroner is the chief law enforcement agency in the county. The department provides the following services: patrol, civil, detention, coroner, investigation, bailiff, and animal control.

Did you know the Sheriff-Coroner's Office...

Animal Services

- Responded to 17,698 calls
- Housed 7,756 animals
- Returned 908 animals to owner
- Adopted out 827 animals
 Boat Patrol
- Issued 146 citations
- Made 21 DUI arrest
- Patrolled 900 hours
- <u>Civil</u>
- Served 3,362 legal documents
- Processed 1,700 Livescan applicants

<u>Coroner</u>

Investigated 790 deaths. 94 were determined to be from causes other than natural death

<u>Detention</u>

- Transported 12,143 detainees to court
- Bookings 10,187 at the jail for the following: 2,285 felonies; 5,525 misdemeanors; 2,377 felony and misdemeanor

<u>Patrol</u>

- Received 38,508 calls for service
- Responded to 2,021 reports
- Issued 1,287 citations
- Made 733 arrests

DEPARTMENT RESPONSIBILITIES & KEY MEASUREMENTS HEALTH & HUMAN SERVICES 2007-2008



Alcohol, Drug & Mental Health

The Department of Alcohol, Drug & Mental Health provides alcohol and drug abuse prevention and treatment services to adults and juveniles, and mental health services to seriously mentally ill adults, youths and their families.

Did you know the Alcohol, Drug & Mental Health Department...

Alcohol & Drug

- 1,972 clients received alcohol and drug services
- 77 were served through the METH (methamphetamine) grant by our provider Mental Health
- 3,634 consumers received services
- 2,080 Medi-Cal clients
- 8 consumers are receiving services through the Conditional Release Program, the program that transitions consumers from state hospitals to the community
- Served 29 through the Adult Mentally III Offender Crime Reduction program
- served 46 through the Alternatives to Incarceration of the Mentally III program
- Mental Health Services Act
- 103 Full Service Partners received services. These consumers are considered high risk for homelessness or institutionalization due to the severity of their mental illness, and receive intensive services to prevent being sent to an institution
- 52 of these consumers received services through Yolo Strides, the Assertive Community Treatment program

Employment & Social Services

The Department of Employment & Social Services provides income support, food stamps and other aid to eligible low-income individuals and families; employment and training services to increase workforce participation and decrease dependency; and protective and supportive services for both children and vulnerable adults.

Did you know the Department of Employment & Social Services...

- Issued 10,309 food stamps
- Served 562 child welfare clients
- Assisted an average of 54 adults per month in the adult protective service program
- Served 1,622 consumers of In-Home Support Services
- Assisted 70 refugee resettlement individuals
- 921 people are served each month by the Community Services Block Grant program
- 161 people receive general assistance payments each month
- 416 children are in Yolo County foster care
- 4,851 adults and children receive CalWORKs services each month
- 3,597 people received employment services, which includes Workforce Investment Act services



DEPARTMENT RESPONSIBILITIES & KEY MEASUREMENTS HEALTH & HUMAN SERVICES 2007-2008

Health

The Health Department provides health services to county residents including: programs for the medically indigent, older adults and detainees; communicable disease prevention and control; protection of food, drinking water and ground water; waste and vector control; emergency preparedness and response; and vital records. In addition, the department provides health education on nutrition and safety and public health nursing services, which includes both home visitation and programs for the elderly and frail.

Did you know the Health Department...

Adult-Juvenile Detention Medical Services

- Administered 192,112 adult medications
- Provided 5,840 sick call visits
- Administered 12,540 medications to juvenile wards

Children's Medical Services

- Provided case management services to an average of 580 clients/month in California Children's Services program
- Provided 1,744 hours of physical and occupational therapy for 100 children through the medical therapy unit
- Completed 16,750 medical screenings and evaluations
- Completed 143 foster care medical screenings/ evaluations

Community Health

- Conducted 931 home visits by Maternal, Child and Adolescent Health program
- Maintained a monthly WIC (Women, Infants, Children) caseload of 4,725 clients
- Provided nutrition education and promoted physical activity to 8,000 residents
- Distributed approximately 600 passenger safety seats to low-income families, which included providing education and training on proper car seat installation, fitting, and use
- Completed 3,616 lab tests, including water bacteriology, HIV, TB, rabies, West Nile virus, salmonellosis, and pertussis

Environmental Health


- Issued 1,541 permits for food facilities, 326 public pool and spa permits and 62 public water system permits
- Investigated 622 potential contacts between humans and potentially rabid animals
- Regulated 2,026 Certified Unified Program Agency program elements at over 1,000 facilities and responded to 113 hazardous material emergencies
- Processed 1,573 service requests including 50 food facility plan reviews and 870 land use document reviews
- Collected 1,447 water samples to determine water quality
- Conducted 5,211 inspections (routine and followup)
- Investigated 726 complaints of various types in addition to 126 reports of sub-standard housing conditions

Indigent Health

- Provided 27,840 months of medical coverage for indigent adults and children
- Served approximately 2,465 people with at least one visit
- Provided 14,326 primary care visits
- Oversaw transfer of 274 children to Kaiser Permanente's Children's Health Program at a dramatically reduced rate



DEPARTMENT RESPONSIBILITIES & KEY MEASUREMENTS PLANNING & PUBLIC WORKS 2007-2008





Planning & Public Works

The Planning & Public Works department regulates land use planning, building inspection and code enforcement, integrated waste services, roads, engineering and other public works.

Did you know the Planning & Public Works Department...

Planning and Building

- Received and responded to about 2,800 phone inquiries and 1,000 individuals at the public counter
- Processed 14 map applications, 47 land use applications, four general plan amendments and two major county code updates
- Completed 8,894 building inspections while traveling 28,655 miles
- Completed 339 plan checks

Roads, Engineering, Maintenance & Construction

- Patched county roads and filled potholes using approximately 3,800 tons of asphalt and concrete
- Completed 70.3 miles of chip seal on county roads
- Replaced about 50 failed road culverts throughout the county

Integrated Waste

- Received and disposed of 217,055 tons of waste material
- Disposed of 131,340 tons of waste
- Recycled 15% more waste than the previous year processing 86,715 tons of waste
- Recycled 337 tons of electronic waste
- Household Hazardous Waste events increased 10% in participation (17% higher disposal per household) and overall increased collection of hazardous waste by 37% more than last year

DEPARTMENT RESPONSIBILITIES & KEY MEASUREMENTS AGRICULTURE, PARKS & RESOURCES 2007-2008



Agriculture Weights & Measures

The Department of Agriculture and Weights & Measures oversees an array of regulatory and service programs designed to protect public health and safety and the environment, promote agriculture, and ensure the integrity of the marketplace.

Did you know the Department of Agriculture and Weights & Measures...

- Inspected 4,390 weighing and measuring devices; 60 locations and 8,881 packages for proper quality control; 121 scanner locations and 4,888 packages; 2,049 gasoline pump meters and 48 diesel meters; 30 mobile home parks and 2 condominium projects with 5,095 meters for current seals (sealed every 10 years)
- Issued 3,906 commodity export shipping certificates
- Processed 15 agricultural civil penalties
- 35,184 pesticide use reports submitted and data entered
- Performed 29 pesticide safety trainings (English and Spanish) for 920 grower and farm worker participants
- Conducted 63 on-farm hazardous material inspections

Cooperative Extension

Cooperative Extension is a joint program of the University of California Division of Agriculture and Natural Resources and Yolo County. The department works to improve the quality of life for county residents including agricultural producers and employees, consumers, youth and their families through education, training programs and research.

Did you know Cooperative Extension...

- Website: www.ceyolo.ucdavis.edu received 438,293 hits
- Provided 185 workshops and events on various agricultural, nutrition, health, urban horticulture and human development-related subjects, reaching approximately 4,500 participants
- Trained 38 preschool and elementary school teachers in nutrition education and conducted nutrition classes for over 100 low-income parents and 1,400 youth
- Yolo County 4-H program currently has 11 clubs with 503 youth members and 156 adult volunteers
- Yolo County Master Gardener program increased membership to over 100 by graduating 30 new master gardeners into the program

Parks & Resources

The Parks & Resources Department provides the services for the county parks and open spaces, historical museum, flood management and water resources, and the Cache Creek Management Plan

Did you know the Parks & Resources Department...

- Managed and maintained 17 properties totaling 1,823 acres of parks and open space, including Gibson Mansion, 6 parks, 4 playgrounds, 3 boat ramps and a campground
- Improvement and maintenance projects completed at 6 county parks using \$881,148 in grant funds and \$279,603 in Cache Creek Area Plan funding

OPERATING INDICATORS

Operating indicators help users, such as members of the public, rating agencies and creditors understand a government's operations and resources. They also provide a context for understanding and assessing a government's economic condition. The information presented below includes various public assistance and law enforcement caseload data and activity-based measurements. The data is compiled by county departments and is used to monitor the performance of county programs. This data may indicate trends that could significantly impact operations and resources in future years.

Agriculture	Fiscal Year 2004-05	<u>2005-06</u>	2006-07	<u>2007-08</u>
Pesticide Permits Issued	643	620	640	549
Phytosanitary Certificates Issued	3,793	3,601	3,907	4,300
Phytofield Acres Inspected	18,303	19,558	15,638	15,422
Building Division				
Permits Issued	1,052	1,129	1,114	1,026
Clerk-Recorder				
Documents Recorded	62,259	59,047	49,392	40,544
County Counsel				
Attorney Hours	8,292	11,132	12,928	12,506
District Attorney				
Felony Cases Filed	3,328	3,077	2,937	1,971
Misdemeanor Cases Filed	5,270	4,905	4,798	4,836
Health				
Primary Care Clinic Visits	10,430	9,624	11,000	14,045
Detention Health Sick Calls	6,522	7,261	5,900	8,400
Women, Infants & Children (WIC) Casel	oad 4,550	4,725	4,725	4,775
Library				
Total Circulation	867,543	894,010	1,313,985	1,042,766
Probation				
Minors Booked	704	746	1,170	1,446
Minors Released	693	765	1,148	1,371
Average Juvenile Hall Daily Population	35	30	57	76
Public Assistance				
Average Monthly Active Elder Abuse Cas	ses 22	15	25	76
Elder Abuse Reports	133	107	298	411
Food Stamps Cases	3,286	3,407	3,792	4095
Value (\$) of Food Stamps Issued	\$9,506,214	\$10,697,861	\$11,813,123	\$13,667,119
Average Monthly In-Home Support Hour	rs 98,055	106,102	120,772	149,597
Sheriff				
Patrol Calls	38,630	38,751	38,249	38,508
Jail Bookings	10,170	9,384	10,631	10,187
Average Daily Jail Population	440	416	421	427
Average Daily Animal Shelter Population	n 267	240	255	231
Tax Collector				
Tax Bills Issued	59,743	60,834	62,065	63,954
Waste Management				
Tonnage Entering Landfill	,513	194,231	183,242	175,315
Tonnage Recycled	88,357	91,467	96,241	107,798

This financial report highlights the financial results and conditions of the county as presented in more detail in the audited Comprehensive Annual Report for fiscal year 2007-2008, which can be found by visiting:

www.yolocounty.org (go to: Government > Departments > Auditor-Controller > Publications)

Statement of Net Assets

The statement of net assets presents information on all of the county's assets and liabilities, with the difference between the two reported as net assets. Over time, increases or decreases in net assets may serve as a useful indicator of whether the county's financial position is improving or deteriorating.

The county's total net assets decreased by \$6.7 million during fiscal year 2007-08. Net assets in-

	Fiscal Years			
	2008	2007	% Change	
Current and other assets	144,239,965	157,334,672	-8.32%	
Non-current & capital assets Total assets	159,164,926 303,404,891	147,278,815 304,613,487	8.07% -0.40%	
Current liabilities Long-term liabilities Total liabilities	43,212,061 91,667,614 134,879,675	42,441,183 43,759,614 86,200,797	1.82% 109.48% 56.47%	
Invested in capital assets net of related debt Restricted Unrestricted	137,650,487 71,777,067 2,309,723	125,043,069 73,552,337 19,817,284	10.08% -2.41% -88.34%	
Total net assets	211,737,277	218,412,690	-3.06%	

vested in capital assets increased by \$12.6 million primarily due to increases related to the expansion of the county jail and construction and improvements for three libraries. Restricted net assets decreased by \$1.8 million primarily due to the expenditure of realignment reserves for health and social service programs. The remaining decrease of \$17.5 million is attributable to deficit spending in governmental activities and the recognition of other post-employment benefits liabilities.

Net Assets Components

- The largest component of the county's net assets is **invested in capital assets, net of related debt** used to acquire those assets, in the amount of \$137.0 million or 65% of the total net assets. Even though the county's investment in capital assets is reported net of related debt, the capital assets themselves cannot be used to liquidate the county's debt, and so the resources needed to pay these liabilities must be provided from other resources.
- **Restricted net assets** amount to \$71.8 million and are resources that are subject to external restrictions on how they may be used. External restrictions include those imposed by grantors, contributors, laws and regulations of other governments, or restrictions imposed by law through constitutional provision or legislation, including those passed by the county itself.
- Unrestricted net assets are resources the county may use to meet its ongoing obligations to citizens and creditors. Unrestricted net assets totaled \$2.3 million at the end of fiscal year 2007-08 a decrease of \$17.5 million. The most significant factor resulting in the decrease was the recognition of other postemployment benefits liabilities.

Statement of Activities

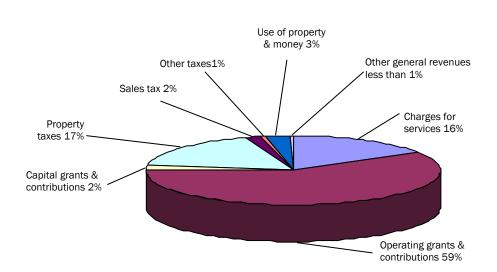
For the fiscal year ended June 30, 2008, the County's revenues totaled \$242.8 million, an increase of \$8.4 million from the previous year and expenses totaled \$236.3 million, an increase of \$18.5 million.

	Fiscal Years			Revenues		
	2008	% of Total	2007	% of Total		
Program Revenues:					Program revenues are derived di-	
Charges for services	\$41,707,875	15.79%	\$38,891,580	16.02%	rectly from the program itself or from parties outside the county's taxpay-	
Operating grants and					ers or citizenry.	
contributions	152,156,937	57.60%	143,761,804	59.22%		
Capital grants and					Charges for services are revenues	
contributions	14,136,130	5.35%	5,070,765	2.09%	that arise from charges to custom- ers or applicants who purchase,	
General Revenues:					use, or directly benefit from the	
Property taxes	45,156,244	17.09%	42,440,947	17.48%	goods, services, or privileges pro- vided.	
Sales tax	3,269,216	1.24%	3,828,393	1.58%	videa.	
Other taxes	1,026,703	0.39%	1,598,372	0.66%	• Grants and contributions are mon-	
Use of property and money	6,014,314	2.28%	6,273,126	2.58%	ies received from parties outside	
Other general revenues	685,875	0.26%	890,301	0.37%	the county and are generally re- stricted to one or more specific	
Total revenue	\$264,153,294	100.00%	\$242,755,288	100.00%	program.	
					General revenues are taxes, unre- stricted interest, rents and other	
Expenses:	¢21 420 000	10 700/	¢05 200 800	10.72%	items not reported as program reve-	
General government Public protection	\$31,430,226 82,785,236	10.72% 29.10%	\$25,329,809 68,800,472	29.10%	nues.	
Public ways and facilities	10,064,666	29.10%	6,442,695	29.10%	Evenence	
Health and sanitation	57,370,602	2.73% 19.70%	46.577.659	2.73% 19.70%	Expenses	
	79,496,910	30.98%	73,226,526	30.98%	Expenses are classified by function	
Public assistance Education	5,283,181	1.91%	4,523,721	1.91%	or services.	
Recreation and	5,265,161	1.91%	4,525,721	1.91%		
cultural services	1,205,613	0.61%	1,440,542	0.61%	• General government are expenses for administrative offices, that	
Debt service interest	1,259,520	0.45%	1,065,118	0.45%	includes the Board of Supervisors,	
Airport	417,161	0.12%	283,151	0.12%	Clerk of the Board, County Admin-	
Central landfill	1,515,592	3.68%	8,702,786	3.68%	istrator, Assessor, Auditor- Controller, Treasurer-Tax Collector, County Counsel, Elections, Human Resources, General Services, Risk Management, Information Tech- nology, and Surveyor-Engineer.	
Total expenses	\$ 270,828,707	100.00%	\$236,392,479	100.00%		
Change in net assets:	(6,675,413)		6,362,809			
Net assets,					• Public protection expenses in	
beginning of the year	218,412,690		212,049,881		• Public protection expenses in- cludes Sheriff-Coroner, District Attorney, Probation, Sheriff-Court Security, Grand Jury, Public De- fender, Clerk-Recorder, Office of	
Net assets, end of year	\$211,737,277	-	\$218,412,690	-		

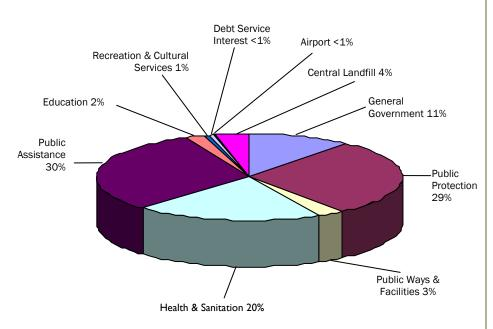
Services, Agriculture, Public Guardian-Administrator, Planning, Resource Management and Code Enforcement.

Emergency Services, Child Support

Where the money comes from...



Where the money goes...



Public Ways and Facilities

Repairs, maintenance and construction of public roads and transit services.

Health and Sanitation

Indigent Health Care, Public and Environmental Health, Alcohol & Drug Programs, Mental Health Services and Emergency Medical Services.

Public Assistance

Social Services Programs, Housing Assistance, Victims of Crime Assistance, Employment Services and Veterans Services.

Education

The operating and capital costs of providing library services and agricultural education through the Cooperative Extension department.

Recreation and Cultural Services

The cost of operating the County Parks system and contributions to Yolo County Historical Society for support of the County Museum and the Yolo County Arts Council.

Debt Service Interest

Both interest expense incurred on both shortterm and long-term debt financing.

Airport

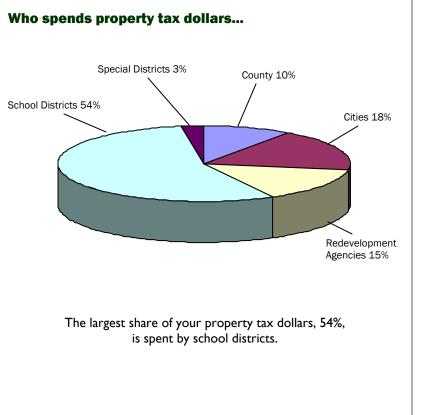
Operating and capital improvement expenditures to operate and manage the County Airport.

Central Landfill

Operating and capital improvement expenditures to operate the County Central Landfill.

Your Property Tax Dollars

Property taxes are assessed, collected and distributed by the county. The chart below summarizes the distribution of the 1% General Tax Levy.



County

About 10% of the General Tax Levy is distributed to the county's General Fund to finance all of the functions and activities mentioned in the Statement of Activities section.

Special Districts

About 3% of your tax dollars is distributed to special districts to fund fire protection, mosquito abatement, cemetery, flood control, resource conservation and rural municipal services.

Cities

About 18% of your tax dollars is spent by cities to provide a variety of municipal services.

Redevelopment Agencies

About 15% of tax dollars are shifted from the other jurisdictions within the county to redevelopment agencies to improve infrastructure within the cities to reduce blight and to attract businesses and new development.

In addition to the 1% General Tax Levy many jurisdictions add "special taxes" to your tax bill to fund operations, capital improvements and repayment of debt. Most of these "special taxes" are parcel taxes and are not levied based on property value, but are based on the amount of benefit a parcel receives from the services or improvements. School General Obligation Bonds special assessments are levied as an additional percentage of the assessed value of your property. All of these special assessments along with the 1% General Tax Levy are collected by the Treasurer-Tax Collector as part of you tax bill and distributed to the appropriate agencies by the Auditor-Controller.

You can view your tax bill on-line: www.yolocounty.org.

Readers wanting more detailed financial information should refer to the County's 2007-08 Comprehensive Annual Financial Report (CAFR) available online:

www.yolocounty.org (go to: Government > Departments > Auditor-Controller > Publications).